





SPECIFICATIONS:

- Round and square top shapes offered in 29" and 42" heights.
- Five table surface options: wood veneer, laminate, Fenix, solid surface or Starphire* glass.
- Wood veneer available in all standard and custom finishes on Ash.
- For custom wood finishes, please contact client services and add one-time upcharge of \$531 List per color per order.
- For Alabaster and Super Matte Sable Ash, premium wood finish upcharge applies. Refer to options section for pricing.
- For custom laminate options, add \$649 List per color per order. Pre-approval required, please contact client services.
- Fenix offered in five standard colorways.
- For non-standard Fenix colors, please contact client services for pricing.
- Solid surface available in white only.
- For veneer, standard wood grain and solid black laminate, as well as Fenix Nero Ingo (black), edge will match top finish color, unless specified otherwise.
- For all other finishes, edge will be exposed plywood with a clear coat finish as standard.
- Glass tops are back-painted white as standard.
- Back-painted glass and solid surface tops feature exposed plywood substrate edge with clear coat finish.
- Column and base offered in standard and premium metal finishes. Please refer to listing below.
- All dimensions are nominal.
- Refer to terms and conditions for general information regarding finishes, warranty, freight, complete condition of sales and more.

STANDARD METAL COLUMN/BASE FINISH COLORS:

- 0405 Charcoal Grey
- 0535 Metallic Silver
- 0299 Polished Aluminum
- 0630 Satin Black

PREMIUM METAL COLUMN/BASE FINISH COLORS:

0605 Matte Black

■ 1105 Canary

0705 Matte Cotton

■ 1205 Stone

0788 Glossy Cotton

1305 Sage

0805 Oasis

1405 Ice Blue

0905 Mint

■ 1505 Clay

1005 Mercury

POWER NODE UNIT:

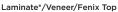
- Available on all top surfaces excuding glass.
- Power Node is 3-3/8" in diameter and 72" electrical cord.
- Chrome and white color options.
- Unless specified otherwise, unit will be positioned in center of table-top.



Power Node (PN1):

One outlet, one USB-A and one USB-C charging port.

EDGE DETAIL:









2

Glass Top



1/2" Exposed Plywood Substrate

Solid Surface Top



½" Plywood Substrate

^{*}Please note that laminate thickness is nominal and may vary.

ORDERING REQUIREMENTS:

- Model number
- Top surface
- Top finish, as applicable
- Column/base finish
- Options, as applicable

	MODEL	VENEER TOP (-V)	LAMINATE TOP (-L)	FENIX TOP (-FE)	SOLID SURFACE TOP (-SF)	BACK-PAINTED GLASS TOP (-GL)	WEIGHT
Q,	Round Top, 29" Height						
	5220-3029-()	2,166	2,099	2,373	2,578	2,459	38 lbs.
							48 lbs.
	5220-3629-()	2,657	2,511	2,906	3,444	3,003	
	5220-4229-()	2,766	2,620	3,157	3,888	3,126	59 lbs.
9	Round Top, 42" Height						
	5220-3042-()	2,308	2,250	2,524	2,729	2,612	38 lbs.
	5220-3642-()	2,797	2,662	3,057	3,595	3,164	48 lbs.
	5220-4242-()	2,904	2,772	3,309	4,040	3,283	59 lbs.
ų ·							

OPTIONS

3

-PFM02 Premium Metal Base Finish \$101
-PFW04 Premium Wood Top Finish \$46
-PN1-() Power Node \$724
(Not available on models with glass tops)

Note: please specify (-C) for chrome and (-W) for white on Power Node Units.

🚱 = Available on quick-ship program (veneer, laminate, Fenix and solid surface tops with 0535 Metallic Silver or 0299 Polished Aluminum base finishes only).

ORDERING REQUIREMENTS:

- Model number
- Top surface
- Top finish, as applicable
- Column/base finish
- Options, as applicable

	MODEL	VENEER TOP (-V)	LAMINATE TOP (-L)	FENIX TOP (-FE)	SOLID SURFACE TOP (-SF)	BACK-PAINTED GLASS TOP (-GL)	WEIGHT
9/5	Square Top, 29" Height						
	5225-303029-()	2,207	2,100	2,374	2,579	2,494	38 lbs.
	5225-363629-()	2,697	2,513	2,908	3,446	3,050	48 lbs.
	5225-424229-()	2,802	2,625	3,162	3,893	3,169	59 lbs.
Q/ _S	Square Top, 42" Height						
	5225-303042-()	2,348	2,253	2,527	2,732	2,652	42 lbs.
	5225-363642-()	2,837	2,664	3,059	3,597	3,205	52 lbs.
	5225-424242-()	2,944	2,775	3,312	4,043	3,327	63 lbs.

OPTIONS

-PFM02 Premium Metal Base Finish \$101
-PFW04 Premium Wood Top Finish \$46
-PN1-() Power Node \$724
(Not available on models with glass tops)

Note: please specify (-C) for chrome and (-W) for white on Power Node Units.

Available on quick-ship program (veneer, laminate, Fenix and solid surface tops with 0535 Metallic Silver or 0299 Polished Aluminum base finishes only).