

#### SPECIFICATIONS:

- Lounge and love seat models available with wood or metal legs.
- Wood legs offered in all standard and custom finishes on Ash.
- For custom wood finishes, please contact client services and add one-time upcharge of \$531 List per color per order.
- For Alabaster and Super Matte Sable Ash, premium wood finish upcharge applies. Refer to options section for pricing.
- Metal legs available in standard and premium finishes. See below for options.
- For custom metal finish colors, please contact client services for pricing.
- Lounge chair features 350 lb. weight capacity. Love seat and sofa feature 700 lb. weight capacity.
- 7¾" leg height clearance.
- Leg assembly required.
- All dimensions are nominal.
- Refer to terms and conditions for general information regarding fabrics, finishes, warranty, freight, complete condition of sales and more.

#### STANDARD METAL LEG FINISH COLORS:

- 0405 Charcoal Grey
- 0535 Metallic Silver
- 0630 Satin Black
- Satin Chrome

#### PREMIUM METAL LEG FINISH COLORS:

- 0605 Matte Black
- 0705 Matte Cotton
- 0788 Glossy Cotton
- 0805 Oasis
- 1405 Ice Blue

1305 Sage

1105 Canary
1205 Stone

- 1505 Clay
- 1005 Mercury

0905 Mint

### MINI-TAP POWER UNITS:

- Available on all lounge models.
- Dimensions: 3" W x 3" D x 1.75" H
- Black and white color options.
- 72" electrical cord (no hardwire option available for this series).
- Placement is located under seat.
- Please specify front, left side or right side placement, as seated.
- For left or right side placement, unit will be centered as standard.
- For front placement, please specify left, center or right, as seated.
- UL listed.



Mini-Tap 2 (MT2) Two outlets.



Mini-Tap 3 (MT3)

One outlet, one USB-A and one USB-C charging port.

## POWER MATRIX 1 UNIT (PX1):

- Available on all lounge models.
- One outlet, one USB-A and one USB-C charging port.
- Dimensions: 5.25" L x 2.5" W
- Black and white finish options.
- 120" electrical cord (no hardwire option available for this series).
- Unit will be positioned on right side arm panel, as seated, unless otherwise specified.
- UL listed.



## ORDERING REQUIREMENTS:

- Model number
- Leg finish
- Upholstery selection
- Options, as applicable

MODEL	PRODUCT SPECIFICATIONS FABRIC GRADES LEATHER												
								COL					
		СОМ	Α	1	2	3	4	5	6	7	8	L1	L2
63224	Lounge Chair, Wood Legs												
	33" W x 34.5" D x 29.5" H Seat: 22" W x 21.5" D Seat Ht: 17" COM: 4.5 yds. COL: 90 sq. ft. 67 lbs.	2,499	2,787	2,945	3,039	3,188	3,350	3,494	3,647	3,795	3,948	4,659	5,172
63224-M	Lounge Chair, Metal Legs												
Ĥ	33" W x 34.5" D x 29.5" H Seat: 22" W x 21.5" D Seat Ht: 17" COM: 4.5 yds. COL: 90 sq. ft. 67 lbs.	2,499	2,787	2,945	3,039	3,188	3,350	3,494	3,647	3,795	3,948	4,659	5,172
63324	Love Seat, Wood Legs												
AH.	57 W x 34.5" D x 29.5" H Seat: 46" W x 21.5" D Seat Ht: 17" COM: 8.25 yds. COL: 165 sq. ft. 95 lbs.	3,134	3,662	3,951	4,124	4,397	4,694	4,958	5,238	5,510	5,791	7,094	8,035
63324-M	Love Seat, Metal Legs												
	57 W x 34.5" D x 29.5" H Seat: 46" W x 21.5" D Seat Ht: 17" COM: 8.25 yds. COL: 165 sq. ft. 95 lbs.	3,134	3,662	3,951	4,124	4,397	4,694	4,958	5,238	5,510	5,791	7,094	8,035
63424	Sofa, Wood Legs												
	80" W x 34.5" D x 29.5" H Seat: 69" W x 21.5" D Seat Ht: 17" COM: 10.25 yds. COL: 205 sq. ft. 142 lbs.	4,180	4,836	5,195	5,410	5,749	6,118	6,446	6,794	7,132	7,481	9,100	10,269
63424-M	Sofa, Metal Legs												
	80" W x 34.5" D x 29.5" H Seat: 69" W x 21.5" D Seat Ht: 17" COM: 10.25 yds. COL: 205 sq. ft. 142 lbs.	4,180	4,836	5,195	5,410	5,749	6,118	6,446	6,794	7,132	7,481	9,100	10,269
OPTIONS													

#### OPTIONS

-PFM02	Premium Metal Leg Finish	\$101
-PFW01	Premium Wood Leg Finish	\$12
-NS04	Non-Skid Glides	\$26
-MT2-()	Mini-Tap Power Unit (2 power)	\$380
-MT3-()	Mini-Tap Power Unit (1 power, 1 USB-A, 1 USB-C)	\$414
-PX1-()	Power Matrix 1 (1 power, 1 USB-A, 1 USB-C)	\$534

Note: please specify (-B) for black and (-W) for white on Mini-Tap Power Units and Power Matrix.

## UPHOLSTERY COMBINATIONS:

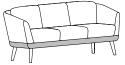
- For upholstery combinations, refer to the pricing below.
- When combining two COM/COV/COL fabrics, or fabrics with the same grade, add \$120 List per unit.
- When combining three or more COM/COV/COL fabrics, or fabrics with the same grade, add \$150 List per unit.
- When combining different grades of fabric, price will be based on the highest grade specified.
- Two-tone upholstery examples and yardage requirements for the most common combinations are listed below. Additional combinations available; please contact client services for yardage requirements and pricing.
- Note: Yardage amounts are based on fabric which is plain (i.e. non-directional) and a full 54" wide.
- Appropriate upholstery code must be included.



CodeHL1ModelCOM Requirement63224Upholstered Platform = 1 yd.63224-MBalance of Chair = 4.5 yds.



CodeHL2ModelCOM Requirement63324Upholstered Platform = 1.25 yds.63324-MBalance of Love Seat = 7.25 yds.



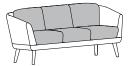
CodeHL3ModelCOM Requirement63424Upholstered Platform = 1.25 yds.63424-MBalance of Sofa = 9 yds.



Code	HL4
Model	COM Requirement
63224	Back & Seat Cushion = 1.75 yds
63224-M	Balance of Chair = 4 yds.



CodeHL5ModelCOM Requirement63324Back & Seat Cushion = 4 yds.63324-MBalance of Love Seat = 5 yds.



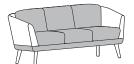
CodeHL6ModelCOM Requirement63424Back & Seat Cushion = 5.5 yds.63424-MBalance of Sofa = 5.25 yds.



Code	HL7
Model	COM Requirement
63224	Back & Seat Cushion/
63224-M	Upholstered Platform = 3.75 yds.
	Balance of Chair = 2 yds.



CodeHL8ModelCOM Requirement63324Back & Seat Cushion/63324-MUpholstered Platform = 2.5 yds.<br/>Balance of Love Seat = 6.75 yds.



CodeHL9ModelCOM Requirement63424Back & Seat Cushion/63424-MUpholstered Platform = 2.5 yds.Balance of Sofa = 8.25 yds.