





TABLE TOP FEATURES/SPECIFICATIONS:

- » Tables manufactured in ash and walnut wood species.
- » $1^{1}/2$ " top thickness for rectangle tables, and $1^{1}/4$ " for wall-mount and sidebar tables.
- » Plank-style available on sidebar and rectangle tables.
- » Solid wood, veneer, laminate and Fenix options.
- » Finishes will appear slightly darker on tables specified in solid wood.
- » Veneer available in all standard and custom finishes, with direction running lengthwise on all tables.
- » For Alabaster and Super Matte Sable Ash, premium wood finish upcharge applies. Refer to options section for pricing.
- » For custom wood finishes, please add one-time upcharge of \$472 List per color per order.
- » Laminate tops available in all standard laminates.
- » For custom laminates, add \$590 List per color per order. Pre-approval required, please contact client services.
- » Unless specified, laminate wood grain direction will run lengthwise on all rectangle table sizes.
- » Fenix offered in five standard colorways.
- » For non-standard Fenix colors, please contact client services for pricing.
- » Solid wood top standard with matching edge.
- » Table with veneer, laminate or Fenix top, two edge finish options:
 - Self-edge matched to top selection.
 - Exposed plywood edge matched to veneer, wood grain or solid black laminate, and Fenix Nero Ingo (black) selections only. All other solid color laminates and Fenix options, exposed plywood edge will have a clear-coat.
- » Rectangle tables 120" and over require two-piece tops.
- » Custom table top sizes available, contact client services for pricing.
- » Plank-style tables include a 1/4" reveal between planks, finished to match top veneer or solid wood finish color. When ordered in laminate or Fenix, reveal will match leg finish as standard, unless otherwise specified.
- » Wall-mount and sidebar tables available with or without metal foot rest.
- » Wall-mount units include hardware.
- » Select technology options for top surface placement available on all sizes, please refer to pages 18-20 for options.
- » Please note that Canadian shipments are unable to be shipped blanket-wrapped and a 10% cartoning surcharge will always apply.
- » All dimensions are nominal.

BASE » Two

DELEN MEETING TABLES // DESIGNED BY MADSEN + CONTOIS

BASE FEATURES/SPECIFICATIONS:

- » Two table heights: 29" and 42" (varies with top size).
- » Solid ash wood leg is $1^{1}/2^{11}$ thick and features integrated metal accent detail.
- » Wall-mount and sidebar table legs are 33/4" wide, and placed in a straightforward position.
- » Rectangle table legs are 4¹/₂" wide, and placed at a slight angle.
- » Table tops specified in ash solid wood, ash veneer or wood grain laminate, legs will match as standard, unless otherwise specified.
- » Table tops specified in walnut solid wood, walnut veneer, solid color laminate or Fenix tops, please specify leg finish on ash.
- » For custom wood finishes, please add one-time upcharge of \$472 List per color per order.
- » Metal accent detail available in all standard and premium finish selections.
- » For premium finish, please refer to individual pages for upcharge and specification code.
- » Tables 120" and over require three bases.
- » Optional metal foot rest will match metal accent detail as standard (including premium finishes), unless otherwise specified.
- » For custom metal finishes, please contact client services for pricing.
- » Bases feature adjustable glides for leveling purposes.
- » Field-assembly required.

FENIX COLORS:

- » FJ0032 Bianco Kos
- » FJ0720 Nero Ingo
- » FJ0725 Grigio Efeso
- » FJ0718 Grigio Londra
- » FJ0724 Grigio Bromo

STANDARD METAL ACCENT FINISHES:

» 0405 Charcoal Grey» 0535 Metallic Silver» 0630 Satin Black

PREMIUM METAL ACCENT FINISHES:

» 0605 Matte Black
 » 0705 Matte Cotton
 » 0788 Glossy Cotton
 » 0805 Oasis
 » 0905 Mint
 » 1105 Canary
 » 1205 Stone
 » 1305 Sage
 » 1405 Ice Blue
 » 0905 Clay

» 1005 Mercury

BENCH FEATURES/SPECIFICATIONS:

- » Bench seat features $1^{1}/2$ " thickness and is manufactured in ash and walnut wood species.
- » Solid wood, veneer, laminate and Fenix options.
- » Solid wood option standard with matching edge and features a 1/4" reveal to replicate plank-style design.
- » Bench with veneer, laminate or Fenix top, two edge finish options:
 - Self-edge matched to top selection.
 - Exposed plywood edge matched to veneer, wood grain or solid black laminate, and Fenix Nero Ingo (black) selections only. All other solid color laminates and Fenix options, exposed plywood edge will have a clear-coat.
- » When ordering in laminate, specify laminate manufacturer, color and pattern number.
- » Legs manufactured in solid ash wood and feature metal accent detail on leg interior.
- » Benches specified in ash solid wood, ash veneer or wood grain laminate, legs will match as standard, unless otherwise specified.
- » Benches specified in walnut solid wood, walnut veneer, solid color laminate or Fenix, please specify leg finish on ash.
- » Metal accent available in all standard and premium finish selections.
- » For custom metal accent finish, please contact client services for pricing.
- » Legs feature adjustable glides for leveling purposes.

ORDERING REQUIREMENTS:

- » Model number
- » Wood species
- » Edge detail
- » Wood finish
- » Metal accent finish
- » Options, as applicable

ORDERING REQUIREMENTS:

» Model number

» Edge detail

» Wood species

» Metal accent finish

» Wood finish

-FR01

-PFM05

-PFW06

-PFW07

Foot Rest

Premium Metal Accent Finish

Premium Wood Finish (96" Length and Under)

Premium Wood Finish (120" Length and Over)

» Options, as applicable

SOLID WOOD TOP		MODEL NUMBER	SOLID ASH WOOD	SOLID WALNUT WOOD	WEIGHT
	Wall-Mount Table 29" Height				
	20 W x 60 L x 29 H	8710-206029-SW	3364	4440	90
	20 W x 72 L x 29 H 20 W x 84 L x 29 H	8710-207229-SW 8710-208429-SW	3696 4024	4879 5312	103 116
	20 W x 96 L x 29 H	8710-209629-SW	4425	5840	129
	Wall-Mount Table 42" Height				
	20 W x 60 L x 42 H	8710-206042-SW	3973	5243	93
	20 W x 72 L x 42 H	8710-207242-SW	4304	5682	106
4	20 W x 84 L x 42 H 20 W x 96 L x 42 H	8710-208442-SW 8710-209642-SW	4633 5033	6115 6644	119 135
U	20 W X 70 L X 42 H	67 10-209042-3W	5055	0044	155

220

202

275

400

DELEN MEETING TABLES // DESIGNED BY MADSEN + CONTOIS

ORDERING REQUIREMENTS:

- » Model number
- » Metal accent finish
- » Wood species
- » Options, as applicable
- » Wood finish
- » Note, for Fenix top, add upcharge to applicable List price and include (-FE) after edge notation.
- » Edge detail

VENEER/LAMINATE TOP	MODEL NUMBER (ALSO REFLECTS TABLE SIZE)	ASH VENEER OR LAMINATE WITH SELF EDGE (-SE)	ASH VENEER OR LAMINATE WITH EXPOSED EDGE (-EP)	WALNUT VENEER WITH SELF EDGE (-SE)	WALNUT VENEER WITH EXPOSED EDGE (-EP)	FENIX TOP (-FE) Add upcharge to applicable wood/ edge column	WEIGHT
Wall-Mount Table 29" Height							
	8713-206029-() 8713-207229-() 8713-208429-() 8713-209629-() 8713-2012029-() 8713-2014429-()	3240 3514 3678 3823 5945 6196	3240 3514 3678 3823 5945 6196	3596 3901 4083 4245 6601 6878	3596 3901 4083 4245 6601 6878	325 390 455 520 650 779	75 85 96 106 160 186
Wall-Mount Table 42" Height							
	8713-206042-() 8713-207242-() 8713-208442-() 8713-209642-() 8713-2012042-() 8713-2014442-()	3849 4122 4289 4431 6858 7111	3849 4122 4289 4431 6858 7111	4272 4576 4758 4918 7615 7893	4272 4576 4758 4918 7615 7893	325 390 455 520 650 779	81 91 102 112 168 194
options -							

-FR01	Foot Rest, 1-piece top	220
-FR02	Foot Rest, 2-piece top	437
-PFM05	Premium Metal Accent Finish, 1-piece top	202
-PFM06	Premium Metal Accent Finish, 2-piece top	278
-PFW06	Premium Wood Finish (96" Length and Under)	275
-PFW07	Premium Wood Finish (120" Length and Over)	400

ORDERING REQUIREMENTS:

» Model number » I

» Edge detail

» Wood species

» Metal accent finish

» Wood finish

» Options, as applicable

SOLID WOOD TOP - PLA	ANK STYLE	MODEL NUMBER	SOLID ASH WOOD	SOLID WALNUT WOOD	WEIGHT
	Sidebar Table, 24" Wide 29" Height				
	24 W x 60 L x 29 H	8721-246029-SW	4714	6222	125
ν	24 W x 72 L x 29 H 24 W x 84 L x 29 H	8721-247229-SW 8721-248429-SW	5051 5457	6664 7203	139 155
	24 W x 96 L x 29 H	8721-249629-SW	5940	7837	173
	Sidebar Table, 24" Wide 42" Height				
//\\	24 W x 60 L x 42 H	8721-246042-SW	5902	7789	135
	24 W x 72 L x 42 H	8721-247242-SW	6330	8356	149
	24 W x 84 L x 42 H 24 W x 96 L x 42 H	8721-248442-SW 8721-249642-SW	6833 7410	9020 9781	165 183
	Sidebar Table, 30" Wide 29" Height				
	30 W x 60 L x 29 H	8721-306029-SW	5128	7073	148
v [30 W x 72 L x 29 H	8721-307229-SW	5571	7683	167
	30 W x 84 L x 29 H 30 W x 96 L x 29 H	8721-308429-SW 8721-309629-SW	6055 6525	8356 9004	187 208
	Sidebar Table, 30" Wide 42" Height				
	30 W x 60 L x 42 H	8721-306042-SW	6314	8712	158
	30 W x 72 L x 42 H 30 W x 84 L x 42 H	8721-307242-SW 8721-308442-SW	6852 7432	9453 10256	177 197
b U	30 W x 96 L x 42 H	8721-308442-SW 8721-309642-SW	7996	11035	218
OPTIONS					

-FR03	Foot Rest	369
-PFM05	Premium Metal Accent Finish	202
-PFW06	Premium Wood Finish (96" Length and Under)	275
-NS04	Non-Skid Glides	25

DELEN MEETING TABLES // DESIGNED BY MADSEN + CONTOIS

ORDERING REQUIREMENTS:

- » Model number
- » Metal accent finish
- » Wood species
- » Options, as applicable
- » Wood finish
- » Note, for Fenix top, add upcharge to applicable list price and include (-FE) after edge notation.
- » Edge detail

/ENEER/LAMINATE TOP, PLANK-STYLE	MODEL NUMBER (ALSO REFLECTS TABLE SIZE)	ASH VENEER OR LAMINATE WITH SELF EDGE (-SE)	ASH VENEER OR LAMINATE WITH EXPOSED EDGE (-EP)	WALNUT VENEER WITH SELF EDGE (-SE)	WALNUT VENEER WITH EXPOSED EDGE (-EP)	FENIX TOP (-FE) Add upcharge to applicable wood/ edge column	WEIGHT
Sidebar Table, 24" Wide 29" Height							
	8722-246029-() 8722-247229-() 8722-248429-() 8722-249629-() 8722-2412029-() 8722-2414429-()	4329 4574 4747 4917 7442 7784	4329 4574 4747 4917 7442 7784	4850 5123 5315 5508 8339 8718	4850 5123 5315 5508 8339 8718	390 468 546 624 779 935	109 122 136 152 209 243
Sidebar Table, 24" Wide 42" Height							
	8722-246042-() 8722-247242-() 8722-248442-() 8722-249642-() 8722-2412042-() 8722-2414442-()	5517 5855 6120 6390 9579 10108	5517 5855 6120 6390 9579 10108	6178 6557 6856 7157 10728 11319	6178 6557 6856 7157 10728 11319	390 468 546 624 779 935	119 132 146 162 221 255

-FR03	Foot Rest, 1-piece top	369
-FR04	Foot Rest, 2-piece top	737
-PFM05	Premium Metal Accent Finish, 1-piece top	202
-PFM06	Premium Metal Accent Finish, 2-piece top	278
-PFW06	Premium Wood Finish (96" Length and Under)	275
-PFW07	Premium Wood Finish (120" Length and Over)	400
-NS04	Non-Skid Glides, 1-piece top	25
-NS06	Non-Skid Glides, 2-piece top	37

ORDERING REQUIREMENTS:

- » Model number
- » Metal accent finish
- » Wood species
- » Options, as applicable
- » Wood finish
- » Note, for Fenix top, add upcharge to applicable List price and include (-FE) after edge notation.
- » Edge detail

VENEER/LAMINATE TOP, PLANK-STYLE	MODEL NUMBER (ALSO REFLECTS TABLE SIZE)	ASH VENEER OR LAMINATE WITH SELF EDGE (-SE)	ASH VENEER OR LAMINATE WITH EXPOSED EDGE (-EP)	WALNUT VENEER WITH SELF EDGE (-SE)	WALNUT VENEER WITH EXPOSED EDGE (-EP)	FENIX TOP (-FE) Add upcharge to applicable wood/ edge column	WEIGHT
Sidebar Table, 30" Wide 29" Height		(32)	(=-,	()	(=-,	0450 0014	
	8722-306029-() 8722-307229-() 8722-308429-() 8722-309629-() 8722-3012029-() 8722-3014429-()	5283 5659 5867 6073 9568 9980	5283 5659 5867 6073 9568 9980	5918 6339 6570 6801 10716 11178	5918 6339 6570 6801 10716 11178	487 585 682 779 974 1169	126 143 158 174 230 263
Sidebar Table, 30" Wide 42" Height							
	8722-306042-() 8722-307242-() 8722-308442-() 8722-309642-() 8722-3012042-() 8722-3014442-()	6471 6942 7244 7543 11702 12305	6471 6942 7244 7543 11702 12305	7248 7775 8113 8447 13107 13782	7248 7775 8113 8447 13107 13782	487 585 682 779 974 1169	136 153 168 184 244 277
options .							

-FR03	Foot Rest, 1-piece top	369
-FR04	Foot Rest, 2-piece top	737
-PFM05	Premium Metal Accent Finish, 1-piece top	202
-PFM06	Premium Metal Accent Finish, 2-piece top	278
-PFW06	Premium Wood Finish (96" Length and Under)	275
-PFW07	Premium Wood Finish (120" Length and Over)	400
-NS04	Non-Skid Glides, 1-piece top	25
-NS06	Non-Skid Glides, 2-piece top	37

DELEN MEETING TABLES // DESIGNED BY MADSEN + CONTOIS

ORDERING REQUIREMENTS:

- » Model number
- » Metal accent finish
- » Wood species
- » Options, as applicable
- » Wood finish
- » Note, for Fenix top, add upcharge to applicable List price and include (-FE) after edge notation.
- » Edge detail

VENEER/LAMINATE TOP	MODEL NUMBER (ALSO REFLECTS TABLE SIZE)	ASH VENEER OR LAMINATE WITH SELF EDGE (-SE)	ASH VENEER OR LAMINATE WITH EXPOSED EDGE (-EP)	WALNUT VENEER WITH SELF EDGE (-SE)	WALNUT VENEER WITH EXPOSED EDGE (-EP)	FENIX TOP (-FE) Add upcharge to applicable wood/ edge column	WEIGHT
Sidebar Table, 24" Wide 29" Height							
	8723-246029-() 8723-247229-() 8723-248429-() 8723-249629-() 8723-2412029-() 8723-2414429-()	4245 4488 4656 4823 7344 7676	4245 4488 4656 4823 7344 7676	4711 4980 5166 5355 8151 8521	4711 4980 5166 5355 8151 8521	390 468 546 624 779 935	112 125 139 155 213 247
Sidebar Table, 24" Wide 42" Height							
	8723-246042-() 8723-247242-() 8723-248442-() 8723-249642-() 8723-2412042-() 8723-2414442-()	5432 5770 6031 6295 9477 10001	5432 5770 6031 6295 9477 10001	6029 6403 6696 6986 10523 11098	6029 6403 6696 6986 10523 11098	390 468 546 624 779 935	123 135 149 165 225 259

-FR03	Foot Rest, 1-piece top	369
-FR04	Foot Rest, 2-piece top	737
-PFM05	Premium Metal Accent Finish, 1-piece top	202
-PFM06	Premium Metal Accent Finish, 2-piece top	278
-PFW06	Premium Wood Finish (96" Length and Under)	275
-PFW07	Premium Wood Finish (120" Length and Over)	400
-NS04	Non-Skid Glides, 1-piece top	25
-NS06	Non-Skid Glides, 2-piece top	37

ORDERING REQUIREMENTS:

- » Model number
- » Metal accent finish
- » Wood species
- » Options, as applicable
- » Wood finish
- » Note, for Fenix top, add upcharge to applicable List price and include (-FE) after edge notation.
- » Edge detail

VENEER/LAMINATE TOP	MODEL NUMBER (ALSO REFLECTS TABLE SIZE)	ASH VENEER OR LAMINATE WITH SELF EDGE (-SE)		WALNUT VENEER WITH SELF EDGE (-SE)	WALNUT VENEER WITH EXPOSED EDGE (-EP)	FENIX TOP (-FE) Add upcharge to applicable wood/ edge column	WEIGH1
Sidebar Table, 30" Wide 29" Height	<u>·</u>		. , ,			<u> </u>	
	8723-306029-() 8723-307229-() 8723-308429-() 8723-309629-() 8723-3012029-() 8723-3014429-()	5198 5573 5774 5978 9468 9873	5198 5573 5774 5978 9468 9873	5771 6186 6409 6636 10510 10958	5771 6186 6409 6636 10510 10958	487 585 682 779 974 1169	129 146 161 177 233 266
Sidebar Table, 30" Wide 42" Height							
	8723-306042-() 8723-307242-() 8723-308442-() 8723-309642-() 8723-3012042-() 8723-3014442-()	6387 6854 7151 7451 11602 12198	6387 6854 7151 7451 11602 12198	7087 7608 7938 8272 12878 13539	7087 7608 7938 8272 12878 13539	487 585 682 779 974 1169	139 156 171 187 247 280

-FR03	Foot Rest, 1-piece top	369
-FR04	Foot Rest, 2-piece top	737
-PFM05	Premium Metal Accent Finish, 1-piece top	202
-PFM06	Premium Metal Accent Finish, 2-piece top	278
-PFW06	Premium Wood Finish (96" Length and Under)	275
-PFW07	Premium Wood Finish (120" Length and Over)	400
-NS04	Non-Skid Glides, 1-piece top	25
-NS06	Non-Skid Glides, 2-piece top	37

-PFM05

-PFW06

-NS04

Premium Metal Accent Finish

Non-Skid Glides

Premium Wood Finish (96" Length and Under)

DELEN MEETING TABLES // DESIGNED BY MADSEN + CONTOIS

ORDERING REQUIREMENTS:

- » Model number
- » Edge detail
- » Wood species
- » Metal accent finish
- » Wood finish
- » Options, as applicable

LID WOOD TOP - PLA	ANK-STYLE	MODEL NUMBER	SOLID ASH WOOD	SOLID WALNUT WOOD	WEIGHT
	Rectangle Table, 29" Height				
	Rectangle lable, 27 Height				
	36 W x 60 L x 29 H	8731-366029-SW	6433	8879	171
	36 W x 72 L x 29 H	8731-367229-SW	6994	9651	195
- U	36 W x 84 L x 29 H	8731-368429-SW	7673	10587	210
	36 W x 96 L x 29 H	8731-369629-SW	9180	12669	241
	42 W x 60 L x 29 H	8731-426029-SW	6845	9856	191
	42 W x 72 L x 29 H	8731-427229-SW	7589	10929	218
	42 W x 84 L x 29 H	8731-428429-SW	8311	11967	246
	42 W x 96 L x 29 H	8731-429629-SW	9913	14273	273
	48 W x 84 L x 29 H	8731-488429-SW	9133	13150	273
	48 W x 96 L x 29 H	8731-489629-SW	10971	15797	305
	54 W x 84 L x 29 H	8731-548429-SW	9965	14349	301
	54 W x 96 L x 29 H	8731-549629-SW	11807	17002	336
	Rectangle Table, 42" Height				
	36 W x 60 L x 42 H	8731-366042-SW	7766	10716	180
	36 W x 72 L x 42 H	8731-367242-SW	8421	11619	205
	36 W x 84 L x 42 H	8731-368442-SW	9194	12686	220
υЦ	36 W x 96 L x 42 H	8731-369642-SW	10062	13886	251
	42 W x 60 L x 42 H	8731-426042-SW	8178	11775	201
	42 W x 72 L x 42 H	8731-427242-SW	9018	12984	228
	42 W x 84 L x 42 H	8731-428442-SW	9833	14159	256
	42 W x 96 L x 42 H	8731-429642-SW	10793	15542	283

202

275

25

ORDERING REQUIREMENTS:

- » Model number
- » Metal accent finish
- » Wood species
- » Options, as applicable
- » Wood finish
- » Note, for Fenix top, add upcharge to applicable List price and include (-FE) after edge notation.
- » Edge detail

VENEER/LAMINATE TOP, PLANK-STYLE	MODEL NUMBER (ALSO REFLECTS TABLE SIZE)		ASH VENEER OR LAMINATE WITH EXPOSED EDGE (-EP)	WALNUT VENEER WITH SELF EDGE (-SE)	WALNUT VENEER WITH EXPOSED EDGE (-EP)	FENIX TOP (-FE) Add upcharge to applicable wood/ edge column	WEIGHT
Rectangle Table 29" Height							
	8732-366029-() 8732-367229-() 8732-368429-() 8732-369629-() 8732-3612029-() 8732-3614429-() 8732-3619229-()	5752 5986 6217 7162 9788 10432 11045	5925 6166 6403 7377 10081 10746 11378	6444 6705 6963 8020 10961 11687 12373	6639 6907 7173 8261 11291 12038 12745	585 701 818 935 1169 1402 1870	139 158 170 196 260 297 374
	8732-426029-() 8732-427229-() 8732-428429-() 8732-429629-() 8732-4212029-() 8732-4214429-() 8732-4219229-()	5961 6233 6506 7493 10238 10965 12449	6141 6421 6703 7719 10546 11295 12823	6676 6981 7289 8393 11466 12281 13945	6877 7191 7509 8645 11810 12651 14363	682 818 955 1091 1364 1636 2181	155 177 200 222 282 331 421
	8732-488429-() 8732-489629-() 8732-4812029-() 8732-4814429-() 8732-4819229-()	6942 7961 10784 11581 13201	7151 8200 11108 11927 13598	7775 8918 12078 12972 14786	8009 9187 12441 13361 15230	1091 1247 1558 1870 2493	222 248 321 370 455
	8732-548429-() 8732-549629-() 8732-5412029-() 8732-5414429-() 8732-5419229-()	7621 8675 11996 12859 14350	7851 8936 12356 13245 14782	8534 9714 13435 14402 16074	8792 10005 13839 14834 16556	1227 1402 1753 2103 2804	245 273 360 409 495

Premium Metal Accent Finish, 1-piece top	202
Premium Metal Accent Finish, 2-piece top	278
Premium Wood Finish (96" Length and Under)	275
Premium Wood Finish (120" Length and Over)	400
Non-Skid Glides, 1-piece top	25
Non-Skid Glides, 2-piece top	37
	Premium Metal Accent Finish, 2-piece top Premium Wood Finish (96" Length and Under) Premium Wood Finish (120" Length and Over) Non-Skid Glides, 1-piece top

DELEN MEETING TABLES // DESIGNED BY MADSEN + CONTOIS

ORDERING REQUIREMENTS:

- » Model number
- » Metal accent finish
- » Wood species
- » Options, as applicable
- » Wood finish
- » Note, for Fenix top, add upcharge to applicable List price and include (-FE) after edge notation.
- » Edge detail

VENEER/LAMINATE TOP, PLANK-STYLE	MODEL NUMBER (ALSO REFLECTS TABLE SIZE)	ASH VENEER OR LAMINATE WITH SELF EDGE (-SE)	ASH VENEER OR LAMINATE WITH EXPOSED EDGE (-EP)	WALNUT VENEER WITH SELF EDGE (-SE)	WALNUT VENEER WITH EXPOSED EDGE (-EP)	FENIX TOP (-FE) Add upcharge to applicable wood/ edge column	WEIGHT
Rectangle Table 42" Height							
	8732-366042-() 8732-367242-() 8732-368442-() 8732-369642-() 8732-3612042-() 8732-3614442-() 8732-3619242-()	7046 7371 7694 8017 10643 11288 11901	7258 7591 7926 8257 10963 11626 12260	7893 8254 8618 8980 11921 12645 13331	8131 8502 8878 9250 12279 13025 13732	585 701 818 935 1169 1402 1870	149 168 180 206 274 311 388
	8732-426042-() 8732-427242-() 8732-428442-() 8732-429642-() 8732-4212042-() 8732-4214442-()	7255 7620 7983 8350 11093 11820 13304	6591 7849 8224 8601 11427 12176 13705	8124 8532 8944 9351 12425 13240 14902	8368 8788 9213 9633 12799 13638 15349	682 818 955 1091 1364 1636 2181	165 187 210 232 296 345 435

-PFM05	Premium Metal Accent Finish, 1-piece top	202
-PFM06	Premium Metal Accent Finish, 2-piece top	278
-PFW06	Premium Wood Finish (96" Length and Under)	275
-PFW07	Premium Wood Finish (120" Length and Over)	400
-NS04	Non-Skid Glides, 1-piece top	25
-NS06	Non-Skid Glides, 2-piece top	37

ORDERING REQUIREMENTS:

- » Model number
- » Metal accent finish
- » Wood species
- » Options, as applicable
- » Wood finish
- » Note, for Fenix top, add upcharge to applicable List price and include (-FE) after edge notation.
- » Edge detail

		ASH VENEER OR	ASH VENEER OR	WALNUT VENEER	WALNUT VENEER	FENIX TOP (-FE)	
VENEER/LAMINATE TOP	MODEL NUMBER (ALSO REFLECTS TABLE SIZE)	LAMINATE WITH SELF EDGE (-SE)		WITH SELF EDGE (-SE)	WITH EXPOSED EDGE (-EP)	Add upcharge to applicable wood/ edge column	WEIGH
Rectangle Table 29" Height							
AA	8733-366029-() 8733-367229-() 8733-368429-() 8733-369629-() 8733-3612029-() 8733-3614429-() 8733-3619229-()	5603 5838 6068 7013 9639 10283 11609	5773 6014 6251 7224 N/A N/A	6277 6539 6799 7854 10796 11518 13003	6465 6737 7002 8092 N/A N/A	585 701 818 935 1169 1402 1870	142 161 173 199 264 301 378
	8733-426029-() 8733-427229-() 8733-428429-() 8733-429629-() 8733-4212029-() 8733-4214429-() 8733-4214429-()	5796 6064 6333 7312 10042 10759 12218	5972 6247 6523 7533 N/A N/A	6492 6793 7092 8190 11249 12051 13684	6686 6997 7305 8436 N/A N/A	682 818 955 1091 1364 1636 2181	158 180 203 225 286 335 425
	8733-488429-() 8733-489629-() 8733-4812029-() 8733-4814429-() 8733-4819229-()	6768 7781 10590 11376 12973	6972 8015 N/A N/A N/A	7579 8713 11862 12740 14528	7807 8976 N/A N/A N/A	1091 1247 1558 1870 2493	225 251 325 374 459
	8733-548429-() 8733-549629-() 8733-5412029-() 8733-5414429-() 8733-5419229-()	7444 8492 11799 12654 14119	N/A N/A N/A N/A N/A	8339 9512 13217 14172 15814	N/A N/A N/A N/A N/A	1227 1402 1753 2103 2804	248 276 364 413 499

-PFM05	Premium Metal Accent Finish, 1-piece top	202
-PFM06	Premium Metal Accent Finish, 2-piece top	278
-PFW06	Premium Wood Finish (96" Length and Under)	275
-PFW07	Premium Wood Finish (120" Length and Over)	400
-NS04	Non-Skid Glides, 1-piece top	25
-NS06	Non-Skid Glides, 2-piece top	37

DELEN MEETING TABLES // DESIGNED BY MADSEN + CONTOIS

ORDERING REQUIREMENTS:

- » Model number
- » Metal accent finish
- » Wood species
- » Options, as applicable
- » Wood finish
- » Note, for Fenix top, add upcharge to applicable List price and include (-FE) after edge notation.
- » Edge detail

VENEER/LAMINATE TOP	MODEL NUMBER (ALSO REFLECTS TABLE SIZE)	ASH VENEER OR LAMINATE WITH SELF EDGE (-SE)	ASH VENEER OR LAMINATE WITH EXPOSED EDGE (-EP)	WALNUT VENEER WITH SELF EDGE (-SE)	WALNUT VENEER WITH EXPOSED EDGE (-EP)	FENIX TOP (-FE) Add upcharge to applicable wood/ edge column	WEIGHT
Rectangle Table 42" Height							
	8733-366042-() 8733-367242-() 8733-368442-() 8733-3612042-() 8733-3614442-() 8733-3619242-()	6898 7223 7546 7869 10495 11141 12465	7106 7439 7774 8105 N/A N/A	7725 8089 8450 8813 11755 12477	7958 8333 8704 9078 N/A N/A	585 701 818 935 1169 1402 1870	152 171 183 209 278 315 392
	8733-426042-() 8733-427242-() 8733-428442-() 8733-429642-() 8733-4212042-() 8733-4214442-() 8733-4219242-()	7089 7450 7809 8169 10898 11615 13075	7303 7674 8043 8414 N/A N/A	13960 7939 8343 8744 9148 12207 13009 14644	8179 8594 9007 9423 N/A N/A	682 818 955 1091 1364 1636 2181	168 190 213 235 300 349 439

-PFM05	Premium Metal Accent Finish, 1-piece top	202
-PFM06	Premium Metal Accent Finish, 2-piece top	278
-PFW06	Premium Wood Finish (96" Length and Under)	275
-PFW07	Premium Wood Finish (120" Length and Over)	400
-NS04	Non-Skid Glides, 1-piece top	25
-NS06	Non-Skid Glides, 2-piece top	37

ORDERING REQUIREMENTS:

» Model number

» Edge detail

» Wood species

» Metal accent finish

» Wood finish

» Options, as applicable

BENCH - SOLID WOOD SEAT WIT	TH REVEAL	MODEL NUMBER	SOLID ASH WOOD	SOLID WALNUT WOOD	WEIGHT
	Available Sizes 14 W x 48 L x 17 H 14 W x 60 L x 17 H 14 W x 72 L x 17 H	8751-48-SW 8751-60-SW 8751-72-SW	2257 2659 3028	2888 3378 3932	64 70 76
	14 W x 84 L x 17 H	8751-84-SW	3551	4579	84

-PFM05	Premium Metal Accent Finish	202
-PFW03	Premium Wood Finish	30
-NS04	Non-Skid Glides	25

ORDERING REQUIREMENTS:

- » Model number
- » Metal accent finish
- » Wood species
- » Options, as applicable
- » Wood finish
- » Note, for Fenix top, add upcharge to applicable List price and include (-FE) after edge notation.
- » Edge detail

BENCH - VENEER/LAMINATE SEAT	MODEL NUMBER (ALSO REFLECTS BENCH SIZE)	ASH VENEER OR LAMINATE WITH SELF EDGE (-SE)	ASH VENEER OR LAMINATE WITH EXPOSED EDGE (-EP)	WALNUT VENEER WITH SELF EDGE (-SE)	WALNUT VENEER WITH EXPOSED EDGE (-EP)	FENIX TOP (-FE) Add upcharge to applicable wood/ edge column	WEIGHT
	8752-48-() 8752-60-() 8752-72-() 8752-84-()	2161 2409 2669 2909	2226 2480 2749 2995	2393 2608 2872 3103	2466 2687 2958 3197	182 228 273 319	57 63 69 77

-PFM05	Premium Metal Accent Finish	202
-PFW03	Premium Wood Finish	30
-NS04	Non-Skid Glides	25

ELECTRICAL UNIT NOTES:

- » All units below are corded (no hardwire options available).
- » Cord length should be taken into account when specifying electrical placement.
- » Refer to pages 20-22 for power unit standard locations. Please note that placement directly over bases is not available due to the limited opening size.
- » Vertical wire manager is recommended and must be specified separately, refer to page 19 for ordering information.

MODEL NUMBER	DRODUCT CONCURSATIONS	LICT
MODEL NUMBER	PRODUCT SPECIFICATIONS	LIST
PX3-()	Power Matrix 3 » Dimensions: 5 ⁷ / ₈ " W x 2 ⁷ / ₈ " D » Black (-B) or white finish (-W) » One (1) outlet, one USB-A and one USB-C charging port » Tamper-resistant » 120" electrical cord (only length available) » UL and CUL certified for use in U.S. and Canada	472
PX4-()	Power Matrix 4 » Dimensions: 7¹/4" W x 2²/8" D » Black (-B) or white finish (-W) » Two (2) outlets, one USB-A and one USB-C charging port » Tamper-resistant » 120" electrical cord (only length available) » UL and CUL certified for use in U.S. and Canada	494
PP2	Portal Power 2 » Dimensions: 5¹/₄" W x 4¹/₄" D » Touch latch lid with metallic silver finish » Unit features two simplex outlets with 72" electrical cord » 120" length cord available, please specify and add \$38 List » UL listed	670
PP3	Portal Power 3 » Dimensions: 5¹/4" W x 4¹/4" D » Touch latch lid with metallic silver finish » One (1) outlet with 72" electrical cord, one (1) USB-A and one (1) USB-C charging port » 120" length cord available, please specify and add \$38 List » UL listed	792

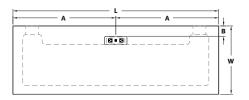
ELECTRICAL UNIT NOTES:

- » All units below are corded (no hardwire options available)
- » Cord length should be taken into account when specifying electrical placement.
- » Refer to pages 20-22 for power unit standard locations. Please note that placement directly over bases is not available due to the limited opening size.
- » Vertical wire manager is recommended and must be specified separately.

MODEL NUMBER	PRODUCT SPECIFICATIONS	LIST
PP7	Portal Power 7 » Dimensions: 6³/4" W x 4³/8" D » Touch latch lid with clear anodized aluminum finish » Two (2) 15 amp simplex outlets, one (1) USB-A and one (1) USB-C charging port » 72" electrical cord » 120" length cord available, please specify and add \$38 List » UL listed	852
VM01	Vertical Wire Manager - leg location must be identified	
cultout for cord pass through	 1/2" wide channel groove is added to leg interior for cord placement Anodized aluminum cover 1¹/2" diameter cut-out in metal accent 	235

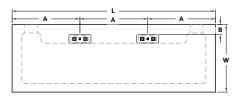
POWER UNIT STANDARD LOCATIONS:

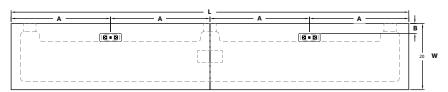
Wall-Mount Tables - 1 Power Unit



WXL	Α	В
20" x 60"	30"	3"
20" x 72"	36"	3"
20" x 84"	42"	3"
20" x 96"	48"	3"

Wall-Mount Tables - 2 Power Units



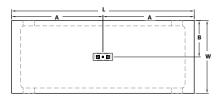


WXL	Α	В
20" x 60"	20"	3"
20" x 72"	24"	3"
20" x 84"	28"	3"
20" x 96"	32"	3"
20" x 120"	40"	3"
20" x 144"	48"	3"

For tables 120" and over, single power unit cannot be centered on tops due to center base placement. Please specify location as applicable.

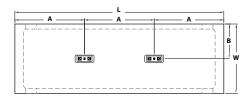
POWER UNIT STANDARD LOCATIONS:

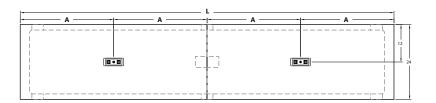
Sidebar Tables - 1 Power Unit



WXL	Α	В
24" x 60"	30"	12"
24" x 72"	36"	12"
24" x 84"	42"	12"
24" x 96"	48"	12"
30" x 60"	30"	15"
30" x 72"	36"	15"
30" x 84"	42"	15"
30" x 96"	48"	15"

Sidebar Tables - 2 Power Units



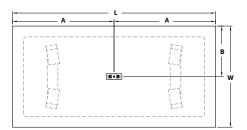


WXL	Α	В
24" x 60"	20"	12"
24" x 72"	24"	12"
24" x 84"	28"	12"
24" x 96"	32"	12"
24" x 120"	40"	12"
24" x 144"	48"	12"
24" x 192"	64"	12"
30" x 60"	20"	15"
30" x 72"	24"	15"
30" x 84"	28"	15"
30" x 96"	32"	15"
30" x 120"	40"	15"
30" x 144"	48"	15"

For tables 120" and over, single power unit cannot be centered on tops due to center base placement. Please specify location as applicable.

POWER UNIT STANDARD LOCATIONS:

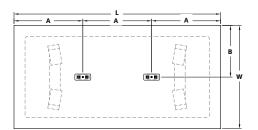
Rectangle Tables - 1 Power Unit

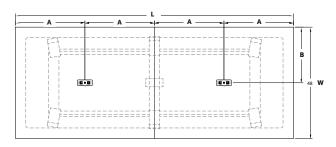


WXL	Α	В
36" x 60"	30"	18"
36" x 72"	36"	18"
36" x 84"	42"	18"
36" x 96"	48"	18"
42" x 60"	30"	21"
42" x 72"	36"	21"
42" x 84"	42"	21"
42" x 96"	48"	21"
48" x 84"	42"	24"
48" x 96"	48"	24"
54" x 84"	42"	27"
54" x 96"	48"	27"

For tables 120" and over, single power unit cannot be centered on tops due to center base placement. Please specify location as applicable.

Rectangle Tables - 2 Power Units





WXL	Α	В
36" x 60"	15"	18"
36" x 72"	18"	18"
36" x 84"	21"	18"
36" x 96"	24"	18"
36" x 120"	30"	18"
36" x 144"	36"	18"
36" x 192"	48"	18"
42" x 60"	15"	21"
42" x 72"	18"	21"
42" x 84"	21"	21"
42" x 96"	24"	21"
42" x 120"	30"	21"
42" x 144"	36"	21"
42" x 192"	48"	21"
48" x 84"	21"	24"
48" x 96"	24"	24"
48" x 120"	30"	24"
48" x 144"	36"	24"
48" x 192"	48"	24"
54" x 84"	21"	27"
54" x 96"	24"	27"
54" x 120"	30"	27"
54" x 144"	36"	27"
54" x 192"	48"	27"