

GENERAL PRODUCT FEATURES:

- » Excluding the back and seat cushions, fabric upholstery will always be railroaded.
- » All models standard with 2" high black plinth base only.
- » Plinth base features cut-outs in multiple locations for cord exit requirements (left, center, right).
- » All units with the exception of single modules, 90-degree back models and 3-sided models, <u>must</u> be either floor mounted or weighted with sandbags (50 lbs. per side for lounge models and 150 lbs. each side for love seat units).
- » Arcadia supplies concrete lag bolts for securing Co-op units to the floor. If the floor is not concrete, then the Customer is responsible for supplying appropriate materials for securing the unit or, alternatively, utilizing sand bags.
- » DISCLAIMER: ARCADIA CANNOT BE HELD RESPONSIBLE IF FLOOR MOUNTING OR WEIGHTS ARE NOT UTILIZED FOR INSTALLATION, OR IF CONCRETE LAG BOLTS ARE USED ON A NON-CONCRETE FLOOR.
- » Please refer to pages 30-36 for multi-tone yardage requirements and applicable pricing.
- » Field-assembly required for all seating models with canopy, units with integated tables, as well as linking tables, cantilever tables and shelf.
- » Mounting hardware provided for linking tables, cantilever tables and shelf.
- » Linking tables, cantilever tables and shelf cannot be retro-fit to seating units previously ordered. Please include layout to ensure units are mounted to the appropriate side of seating models.
- » All dimensions are nominal.

SPECIFICATIONS:

- » Integrated table, free-standing table, cantilever table, accent tier, shelf and storage cubby available in maple, walnut and white oak wood species.
- » All standard and custom wood finishes available.
- » Premium wood finish upcharge applies to the following wood finishes. Refer to options section for pricing.
 - Super Matte Sable Maple
 - Alabaster Oak
 - Super Matte Sable Oak
- » For custom wood finishes to tables, accent tier and/or shelf, please add one-time upcharge of \$472 List per color per order.
- » Laminate available in all standard finishes.
- » For custom laminates, add \$590 List per color per order. Pre-approval required, please contact client services.
- » Fenix offered in five standard colorways.
- » For non-standard Fenix options, please contact client services for pricing.
- » Unless specified, wood grain direction will run horizontally on accent tier and lengthwise on all tables.

SPECIFICATIONS CONTINUED:

- » Table bases and shelf support posts available in standard and premium metal finishes.
- » For premium metal finishes, please refer to applicable sections for upcharge amounts.
- » Refer to individual pages for ordering requirements.

INTEGRATED TABLE, FREE-STANDING TABLE, CANTILEVER TABLE AND SHELF EDGE DETAIL:



Veneer/Laminate/Fenix Top

- » Table/shelf with veneer top, wood edge finish will match top finish color, unless otherwise specified.
- » Table/shelf with laminate or Fenix top, self edge is standard, unless otherwise specified (laminate or Fenix applied to edge).

STANDARD FINISH COLORS (FOR TABLE SUPPORT POST, SHELF POST AND FREE-STANDING TABLE BASE):

- » 0199 Chrome
- » 0405 Charcoal Grey
- » 0535 Metallic Silver
- » 0630 Satin Black

PREMIUM FINISH COLORS (FOR TABLE SUPPORT POST, SHELF POST AND FREE-STANDING TABLE BASE):

- » 0605 Matte Black
- » 1105 Canary » 1205 Stone
- » 0705 Matte Cotton » 0788 Glossy Cotton
- » 1305 Sage
- » 0805 Oasis
- » 1405 Ice Blue » 1505 Clay

- » 0905 Mint
- » 1005 Mercury

SINGLE MODULE PRODUCT FEATURES:







- » Public free-standing, private free-standing and private free-standing with full canopy offered.
- » Accent tier panel available in upholstery, veneer or laminate. Refer to Accent Tier product features section (page 4) for information.
- » Modules come standard with 27" high integrated table.
- » Overhead recessed LED swivel light available on full canopy models. Single fixture measures 25/8" in diameter and draws 3 watts. Features touch-controlled power button next to seat back cushion.
- » Power units available on front and side of seating units and on tables, please specify location.

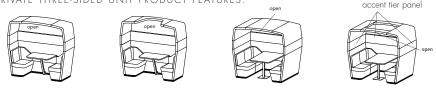
PUBLIC THREE-SIDED UNIT PRODUCT FEATURES:





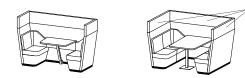
- » Lounge and love seat models, measuring 431/2" in height.
- » Offered with 27" high integrated table.
- » Power units available on front and side of seating units and on tables, please specify location.

PRIVATE THREE-SIDED UNIT PRODUCT FEATURES:



- $\,\,$ » Single modules, lounge and love seat models, measuring 56 $^3/4^{"}$ in height.
- » Accent tier panel available in upholstery, veneer or laminate. Refer to Accent Tier product features section (page 4) for information.
- » Offered with 27" high integrated table.
- » Power units available on front and side of seating units and on tables, please specify location.
- » Monitor-ready mounting option includes a PB4 table-mounted power unit. Monitor and mount not included. Refer to page 9 for standard grommet locations.

PRIVATE THREE-SIDED UNIT WITH CANOPY PRODUCT FEATURES:

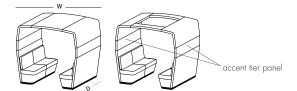


» Lounge and love seat models, measuring 881/2" in height, available with full, partial or open canopy.

accent tier panel

- » Note: Canopy not available with polyurethane or vinyl upholstery.
- » Accent tier panel available in upholstery, veneer or laminate material. Refer to Accent Tier product features section (page 4).
- » Offered with 27" high integrated table.
- » Overhead recessed LED swivel light available on full canopy models. Measuring 2⁵/₈" in diameter and drawing 3 watts each, lounge units come with one fixture, and love seats come with two fixtures. Features touch-controlled power button on left side of seats, as facing, as standard.
- » Cantilever table and shelf available on love seat models only. Refer to individual product features section for information.
- » Power units available on front and side of seating units and on tables, please specify location.
- » Optional linking table (to place between two private love seat units) and storage cubby (for use in side-to-side applications) ordered separately. Refer to individual product features section for information.
- » Monitor-ready mounting option includes a PB4 table-mounted power unit. Monitor and mount not included. Refer to page 9 for standard grommet locations.

BOOTH PRODUCT FEATURES:



- » Available in 60" and 72" depths, measuring 881/2" in height, with full or open canopy.
- » Note: Canopy not available with polyurethane or vinyl upholstery.
- » Accent tier panel available in upholstery, veneer or laminate. Refer to Accent Tier product features section (page 4).
- » Overhead recessed LED swivel light available on full canopy models. Comes with two fixtures, measuring 2⁵/s" in diameter and drawing
 3 watts each. Features touch-controlled power button on left side of seats, as facing, as standard.
- » Power units available on front and side of seating units, please specify location.
- » Optional cantilever table and shelf available. Refer to individual product features section for information.
- » Optional linking table (to place between two private love seat units) and storage cubby (for use in back-to-back applications) ordered separately. Refer to individual product features section for information.
- » Free-standing tables ordered separately.

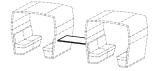
ACCENT TIER PRODUCT FEATURES:





- » Veneer panels available in maple, walnut and white oak wood species and feature horizontal grain direction only.
- » Laminate panels also available and will be applied to both sides as standard.
- » Veneer and laminate can be intermixed (interior and exterior accent tier panel does not have to be the same material). List model number with applicable interior surface material code first, followed by exterior surface material code (e.g. #6512-L-V represents unit with laminate on the interior and veneer on the exterior).
- » Note: upholstery accent tier panel must be upholstered on both interior and exterior of units (cannot mix materials).
- » Solid wood end caps to match accent tier finish, unless otherwise specified.
- » When specifying wood grain laminates and Formica Brite White laminate on accent tier, wood end caps will also match accordingly.
- » For all other solid laminate colors, end cap wood species and finish must be specified.
- » Note: wood grain on solid wood end caps will run vertically.

LINKING TABLE PRODUCT FEATURES:



- » Linking table can be mounted between any tapered 60" and 72" wide seating unit.
- » 29" and 39" mounted heights.
- » Available in 30" and 36" depths, in lengths of 60" and 72".
- » Optional power units mounted to center of table as standard.

CANTILEVER TABLE PRODUCT FEATURES:



- $\,\,{\rm \! \! > }\,\,$ Cantilever table can be affixed to any tapered 60" and 72" wide seating unit.
- » 29" and 39" table heights.
- » Available in 30" and 36" depths, in lengths of 60" and 72".
- » Table column dimensions: 4³/₄" x 4³/₄". Table base plate dimensions: 22" x 22".
- » Optional power units mounted to center of table as standard.

STORAGE CUBBY PRODUCT FEATURES:



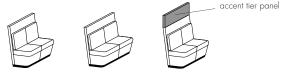
- » Double-sided unit fits between tapered spaces of back-to-back 60" and 72" wide models.
- » 60" and 72" lengths available.
- » Inside clearance, per cubby: 6" wide at the top, 10" wide at the bottom and $14^{1}/4$ " high.
- » Ships separately.

SHELF PRODUCT FEATURES:



- » Shelf available on all tapered 60" and 72" wide models.
- » Available in 30" and 40" heights.
- » Shelf depth is 12" with 150 lbs. maximum weight allowance.
- » Ships separately and requires field-assembly.

STAND-ALONE SEATING UNIT PRODUCT FEATURES:



- » Available in 60" and 72" widths, with $43^{1/2}$ " and $56^{3/4}$ " heights.
- » 90-degree back models also offered.
- » Accent tier panel on 56³/4" high models available in upholstery, veneer or laminate. Refer to Accent Tier product features section (page 4).
- » Power units available on front and side of seating units, please specify location.
- » Optional storage cubby available. Refer to individual product features section for information. Not offered on 90-degree back models.
- » Please note that shelf is not available on stand-alone seating units.

BACK-TO-BACK MODELS PRODUCT FEATURES:



PX1 or PX2 only (positioned in the center, 9" from bottom)

- » Available in 60" and 72" widths, with $43^{1}/{2}$ " and $56^{3}/{4}$ " heights.
- » Accent tier panel on 56³/₄" high models available in upholstery, veneer or laminate. Refer to Accent Tier product features section (page 5).
- » Power units available on front and side of seating units. Only PX1 and PX2 units can be used for center-side panel placement, please specify location.
- » Accessories not available.

SHIPPING:

- » All seating models ship blanket-wrap as standard within the contiguous United States.
- » If cartoning is required, a 20% upcharge on upholstered models (based on the COM List Price) and 5% on all tables and accessories, will be added to each applicable product. Please contact client services for additional information and assistance with cartoning requirements as needed.
- » Please note that Canadian shipments are unable to be shipped blanket-wrapped and a 20% cartoning surcharge will always apply.

SEATING POWER UNITS:

- » PX1 and PX2 units available for placement below seats.
- » Black or white finish with 120" electrical cord (no hardwire option available for this series).
- » UL listed.

|--|

PX1 5¹/₄" W x 2¹/₂" D

One outlet, one USB-A and one USB-C charging port



PX2 $6^5/8"$ W x $2^1/2"$ D Two outlets, one USB-A and one USB-C charging port

TABLE POWER UNITS:

» PX3 and PX4 units available for placement on table tops.

PX3

- » Black or white finish with 120" electrical cord (no hardwire option available for this series).
- » UL listed.



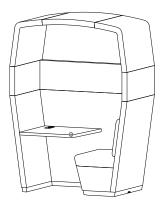
 $5^7\!/\!\!s''$ W x $2^7\!/\!s''$ D One outlet, one USB-A and one USB-C charging port

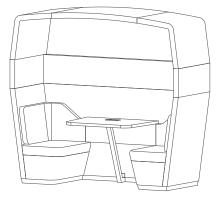
PX4 $7^{1/4^{"}}$ W x $2^{7/8^{"}}$ D Two outlets, one USB-A and one USB-C charging port

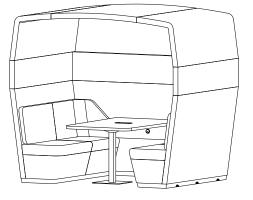
» PP2 and PP3 Portal Power units also available for integrated, suspended, cantilever and linking tables only.

STANDARD POWER UNIT PLACEMENT ON TABLES:

- » Drawings reflect the general standard locations for electrical unit placement.
- » For custom placements, please contact client services.

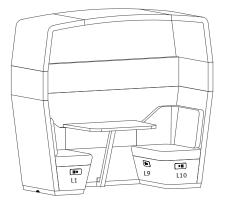


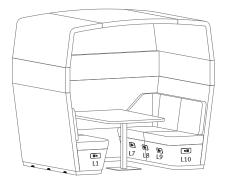


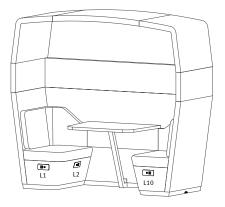


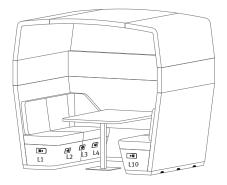
STANDARD POWER UNIT PLACEMENT, SEATING UNITS:

- » Drawings reflect the general standard locations for electrical unit placement.
- » For custom placements, please contact client services.



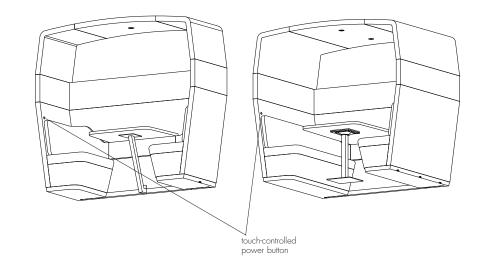






OVERHEAD LED LIGHT FIXTURE AND BUTTON POSITION:

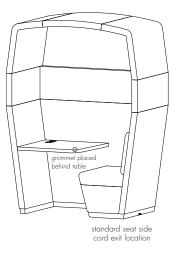
 $\,\,{}^{\,\,}$ Power button standard location is on the left side of unit, as facing.

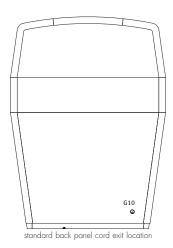


STANDARD CORD EXIT LOCATION:

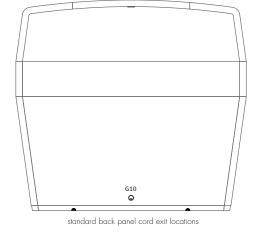
- » Plinth base features cut-outs in multiple locations for cord exit requirements. Use the closest exit based on power source location.
- » For table placement power units and tv/monitor integration, refer to illustrations below reflecting grommet location. Grommet available in black only. Maximum tv/monitor size is 42".
- » For custom placements, please contact client services.

Single Work Lounge with Power Unit Placement on Integrated Table





69 blocated in the center of the ponel



69 bcated in the center of the parel

610 ©

Lounge/Love Seat Units with Power Unit Placement on Integrated Table

Love Seat Units Specified with TV/Monitor Integration (with or without power unit placement on integrated table)

ORDERING REQUIREMENTS:

- » Model number
- » Upholstery selection
- » Table wood species
- » Table wood finish
- » Options, as applicable

MODEL NUMBER	PRODUCT SPECIFICATIONS		FABRIC GRADES								
		сом	А	1	2	3	4	5	6	7	8
6514-65TA	Public Single Work Module, Left Side Seated, as Facing W 58 ¹ / ₂ D 30 H 43 ¹ / ₂ Seat Height 18 Inside Seat Width 27 ¹ / ₂ Inside Seat Depth 19 11 ¹ / ₂ yds. 195 lbs.	6488	7155	7489	7696	8029	8397	8742	9087	9409	9789
6515-65TA	Private Single Work Module, Left Side Seated, as Facing W 58 ¹ /2 D 30 H 56 ³ /4 Seat Height 18 Inside Seat Width 27 ¹ /2 Inside Seat Depth 19 15 ¹ /2 yds. 220 lbs.	8574	9473	9923	10202	10651	11147	11612	12077	12511	13023
6516-65TA	Private Single Work Module, Full Cano Left Side Seated, as Facing W 58 ¹ /2 D 30 H 79 ¹ /2 Seat Height 18 Inside Seat Width 27 ¹ /2 Inside Seat Depth 19 20 ¹ /2 yds. 280 lbs.		12217	12812	13181	13775	14431	15046	15661	16235	16912
OPTIONS											
-MB02 -LED1 -FE04 -PFW04	LED Light (one fixture, full canopy only)4Fenix Table Top Surface2	21 41 13 40	INTEG	DATED T	ARIES	ONLY, 4	" ¥ /ı"		ODNED		

FOR PLACEME	NT BELOW SEATS AND/OR INTEGRATED TABLE	472
-PX1-()	Power Matrix 1	
	(one power, one USB-A, one USB-C)	494
-PX2-()	Power Matrix 2	
	(dual power, one USB-A, one USB-C)	

FOR INTEG	RATED TABLES ONLY, 4" X 4" FROM CORNER	
-PX3-()	Power Matrix 3	472
	(one power, one USB-A, one USB-C)	
-PX4-()	Power Matrix 4	494
	(dual power, one USB-A, one USB-C)	
-PP2	Portal Power 2 (dual power)	670
-PP3	Portal Power 3 (one power, two USB)	792

ARCADIACONTRACT.COM

Note: for power matrix faceplate, please specify black (-B) or white (-W) finish.

ORDERING REQUIREMENTS:

» Model number

- » Table wood species» Table wood finish
- » Accent tier finish, interior» Accent tier finish, exterior
- » Options, as applicable
- » Upholstery selection
- MODEL NUMBER PRODUCT SPECIFICATIONS FABRIC GRADES сом 5 7 Α 1 2 3 4 6 8 Specify Interior Material Code, Followed by Exterior Material Code V = Veneer L = Laminate 6515-()-()-65TA Private Single Work Module, Non-Upholstered Accent Tier, Left Side Seated, as Facing W 58¹/₂ D 30 H 56³/₄ 10837 11504 11838 12045 12378 12746 13091 13436 13758 14138 Seat Height 18 Inside Seat Width 271/2 Inside Seat Depth 19 11¹/₂ yds. 280 lbs. 6516-()-()-65TA Private Single Work Module, Full Canopy, Non-Upholstered Accent Tier, Left Side Seated, as Facing W 58¹/₂ D 30 H 79¹/₂ 13293 14250 14729 15026 15504 16032 16527 17022 17484 18029 Seat Height 18 Inside Seat Width 27¹/₂ Inside Seat Depth 19 16¹/₂ yds. 280 lbs. OPTIONS

-MB02	Moisture Barrier, Seats Only	121
-LED1	LED Light (one fixture, full canopy only)	441
-FE04	Fenix Table Top Surface	213
-PFW04	Premium Wood Finish	40
FOR PLACEME	ENT BELOW SEATS AND/OR INTEGRATED TABLE	472
-PX1-()	Power Matrix 1	
	(one power, one USB-A, one USB-C)	494
-PX2-()	Power Matrix 2	
	(dual power, one USB-A, one USB-C)	

FOR INTE	GRATED TABLES ONLY, 4" X 4" FROM CORNER	
-PX3-()	Power Matrix 3	472
	(one power, one USB-A, one USB-C)	
-PX4-()	Power Matrix 4	494
	(dual power, one USB-A, one USB-C)	
-PP2	Portal Power 2 (dual power)	670
-PP3	Portal Power 3 (one power, two USB)	792

Note: for power matrix faceplate, please specify black (-B) or white (-W) finish.

ARCADIACONTRACT.COM

ORDERING REQUIREMENTS:

- » Model number
- » Accent tier finish, interior
- » Accent tier finish, exterior
- » Upholstery selection
- » Table wood species
- » Table wood finish
- » Options, as applicable

MODEL NUMBER	PRODUCT SPECIFICATIONS		FABRIC GRADES								
		сом	A	1	2	3	4	5	6	7	8
6517-65TA	Public Single Work Module, Right Side Seated, as Facing W 58 ¹ / ₂ D 30 H 43 ¹ / ₂ Seat Height 18 Inside Seat Width 27 ¹ / ₂ Inside Seat Depth 19 11 ¹ / ₂ yds. 195 lbs.	6488	7155	7489	7696	8029	8397	8742	9087	9409	9789
6518-65TA	Private Single Work Module, Right Side Seated, as Facing W 58 ¹ / ₂ D 30 H 56 ³ / ₄ Seat Height 18 Inside Seat Width 27 ¹ / ₂ Inside Seat Depth 19 15 ¹ / ₂ yds. 220 lbs.	8574	9473	9923	10202	10651	11147	11612	12077	12511	13023
6519-65TA	Private Single Work Module, Full Canopy, Right Side Seated, as Facing W 58 ¹ / ₂ D 30 H 79 ¹ / ₂ Seat Height 18 Inside Seat Width 27 ¹ / ₂ Inside Seat Depth 19 20 ¹ / ₂ yds. 280 lbs.	11028	12217	12812	13181	13775	14431	15046	15661	16235	16912
OPTIONS -MB02 -LED1 -FE04	Moisture Barrier, Seats Only121LED Light (one fixture, full canopy only)441Fenix Table Top Surface213										_
-FE04 -PFW04	Premium Wood Finish 40			RATED T		ONLY, 4	" x 4"	FROM C	ORNER		

472	-PX3-()	Power Matrix 3
		(one power, one USB-A, one USB-C)
494	-PX4-()	Power Matrix 4
		(dual power, one USB-A, one USB-C)
	-PP2	Portal Power 2 (dual power)
	-PP3	Portal Power 3 (one power, two USB)

472

494

670 792

Note: for power matrix faceplate, please specify black (-B) or white (-W) finish.

(one power, one USB-A, one USB-C)

(dual power, one USB-A, one USB-C)

FOR PLACEMENT BELOW SEATS AND/OR INTEGRATED TABLE

Power Matrix 1

Power Matrix 2

-PX1-()

-PX2-()

ORDERING REQUIREMENTS:

» Model number

- » Table wood species » Table wood finish
- » Accent tier finish, interior » Accent tier finish, exterior
- » Options, as applicable
- » Upholstery selection
- MODEL NUMBER PRODUCT SPECIFICATIONS FABRIC GRADES сом Α 1 2 3 4 5 6 7 8 Specify Interior Material Code, Followed by Exterior Material Code V = Veneer L = Laminate 6518-()-()-65TA Private Single Work Module, Non-Upholstered Accent Tier, **Right Side Seated, as Facing** W 58¹/₂ D 30 H 56³/₄ 10837 11504 11838 12045 12378 12746 13091 13436 13758 14138 Seat Height 18 Inside Seat Width 271/2 Inside Seat Depth 19 11¹/₂ yds. 280 lbs. 6519-()-()-65TA Private Single Work Module, Full Canopy, Non-Upholstered Accent Tier, **Right Side Seated, as Facing** $W 58^{1}/_{2} D 30 H 79^{1}/_{2}$ 13293 14250 14729 15026 15504 16032 16527 17022 17484 18029 Seat Height 18 Inside Seat Width 27¹/₂ Inside Seat Depth 19 16¹/₂ yds. 280 lbs. OPTIONS -MB02 Moisture Barrier, Seats Only 121 -LED1

441

213

40

472

-PX1-()	Power Matrix 1	
	(one power, one USB-A, one USB-C)	494
-PX2-()	Power Matrix 2	
	(dual power, one USB-A, one USB-C)	

FOR INIEG	RAIED TABLES ONLY, 4" X 4" FROM CORNER	
-PX3-()	Power Matrix 3	472
	(one power, one USB-A, one USB-C)	
-PX4-()	Power Matrix 4	494
	(dual power, one USB-A, one USB-C)	
-PP2	Portal Power 2 (dual power)	670
-PP3	Portal Power 3 (one power, two USB)	792

OD INTEGDATED TABLES ONLY AT Y AT FROM CODIED

Note: for power matrix faceplate, please specify black (-B) or white (-W) finish.

LED Light (one fixture, full canopy only)

Fenix Table Top Surface

Premium Wood Finish

FOR PLACEMENT BELOW SEATS AND/OR INTEGRATED TABLE

-FE04

-PFW04

ORDERING REQUIREMENTS:

- » Model number
- » Upholstery selection
- » Table wood species
- » Table wood finish
- » Table post finish» Options, as applicable

MODEL NUMBER	PRODUCT SPECIFICATIONS					FABE	RIC GRA	ADES			
		сом	A	1	2	3	4	5	6	7	8
6510-65TS	Public Lounge Unit with Integrated Table W 88 ¹ / ₂ D 30 H 43 ¹ / ₂ Seat Height 18 Inside Seat Width 25 ¹ / ₂ Inside Seat Depth 19 16 ¹ / ₄ yds. 327 lbs.	8681	9624	10095	10388	10859	11379	11866	12354	12809	1334
6511-65TS	Private Lounge Unit with Integrated Table W 88 ¹ / ₂ D 30 H 56 ³ / ₄ Seat Height 18 Inside Seat Width 25 ¹ / ₂ Inside Seat Depth 19 21 yds. 388 lbs.	10766	11984	12593	12971	13580	14252	14882	15512	16100	1679
6512-65T5	Private Lounge Unit with Full Canopy and Integrated Table W 88 ¹ / ₂ D 30 H 80 ¹ / ₄ Seat Height 18 Inside Seat Width 25 ¹ / ₂ Inside Seat Depth 19 26 ¹ / ₂ yds. 453 lbs.	13230	14767	15536	16013	16781	17629	18424	19219	19961	2083
6513-65TS	Private Lounge Unit with Partial Canopy and Integrated Table W 88 ¹ / ₂ D 30 H 80 ¹ / ₄ Seat Height 18 Inside Seat Width 25 ¹ / ₂ Inside Seat Depth 19 26 ¹ / ₂ yds. 448 lbs.	13296	14833	15602	16079	16847	17695	18490	19285	20027	2090
OPTIONS -MB02	Moisture Barrier, Seats Only 121										

-LED1	LED Light (one fixture, full canopy only)	441				
-FE03	Fenix Table Top Surface	261				
-PFM03	Premium Metal Finish, Table Post	139				
-PFW04	Premium Wood Finish	40				
FOR PLACEMENT BELOW SEATS						
FOR PLACEME	NI BELOW SEATS					
-PX1-()	Power Matrix 1	472				
	(one power, one USB-A, one USB-C)					
-PX2-()	Power Matrix 2	494				
	(dual power, one USB-A, one USB-C)					

Note: for power matrix faceplate, please specify black (-B) or white (-W) finish.

FOR INTEG	RATED TABLES ONLY, CENTERED 5" FROM BACK	
-PX3-()	Power Matrix 3	472
	(one power, one USB-A, one USB-C)	
-PX4-()	Power Matrix 4	494
	(dual power, one USB-A, one USB-C)	
-PP2	Portal Power 2 (dual power)	670
-PP3	Portal Power 3 (one power, two USB)	792

ORDERING REQUIREMENTS:

- » Model number
- » Table wood species
- » Accent tier finish, interior
- » Accent tier finish, exterior
- » Upholstery selection
- » Table wood finish
- » Options, as applicable

MODEL NUMBER		PRODUCT SPECIFICATIONS	FABRIC GRADES										
			сом	A	1	2	3	4	5	6	7	8	
	Material Code = Laminate	, Followed by Exterior Material Code											
6511-()-()-65T	5	Private Lounge Unit with Integrated Non-Upholstered Accent Tier W $88^{1/2}$ D 30 H $56^{3/4}$ Seat Height 18 Inside Seat Width $25^{1/2}$ Inside Seat Depth 19 $16^{1/4}$ yds. 397 lbs.	13029	13972	14443	14736	15207	15727	16214	16702	17157	1769	
6512-()-()-65T	5	Private Lounge Unit with Full Canop Integrated Table Non-Upholstered Accent Tier W 88 ¹ / ₂ D 30 H 80 ¹ / ₄ Seat Height 18 Inside Seat Width 25 ¹ / ₂ Inside Seat Depth 19 21 ³ / ₄ yds. 462 lbs.	15495	16757	17388	17779	18410	19106	19758	20411	21020	21738	
6513-()-()-6515	5	Private Lounge Unit with Partial Car Integrated Table Non-Upholstered Accent Tier W 88 ¹ /2 D 30 H 80 ¹ /4 Seat Height 18 Inside Seat Width 25 ¹ /2 Inside Seat Depth 19 21 ³ /4 yds. 457 lbs.	.5557	16819	17450	17841	18472	19168	19820	20473	21082	21800	
OPTIONS													

-MB02	Moisture Barrier, Seats Only	121
-LED1	LED Light (one fixture, full canopy only)	441
-FE03	Fenix Table Top Surface	261
-PFM03	Premium Metal Finish, Table Post	139
-PFW04	Premium Wood Finish	40
FOR PLACEMEN	T BELOW SEATS	
-PX1-()	Power Matrix 1	472
	(one power, one USB-A, one USB-C)	
-PX2-()	Power Matrix 2	494
	(dual power, one USB-A, one USB-C)	

FOR INTEG	RATED TABLES ONLY, CENTERED 5" FROM BACK	
-PX3-()	Power Matrix 3	472
	(one power, one USB-A, one USB-C)	
-PX4-()	Power Matrix 4	494
	(dual power, one USB-A, one USB-C)	
-PP2	Portal Power 2 (dual power)	670
-PP3	Portal Power 3 (one power, two USB)	792

Note: for power matrix faceplate, please specify black (-B) or white (-W) finish.

» Table post finish

» Options, as applicable

ORDERING REQUIREMENTS:

- » Model number
- » Upholstery selection
- » Table wood species
- » Table wood finish
- MODEL NUMBER PRODUCT SPECIFICATIONS FABRIC GRADES сом А 1 2 3 4 5 6 7 8 6520-65TL Public Love Seat Unit with Integrated Table W 881/2 D 60 H 431/2 12273 13680 14383 14820 15523 16299 17026 17754 18433 19233 Seat Height 18 Inside Seat Width 551/4 Inside Seat Depth 19 24¹/₄ yds. 547 lbs. 6521-65TL Private Love Seat Unit with Integrated Table W 881/2 D 60 H 563/4 14765 16563 17462 18020 18919 19911 20841 21771 22639 23662 Seat Height 18 Inside Seat Width 551/4 Inside Seat Depth 19 31 yds. 622 lbs. Private Love Seat Unit with Full Canopy and 6522-65TL **Integrated Table** W 88¹/₂ D 60 H 80¹/₄ 18216 20681 21914 22679 23911 25271 26546 27821 29011 30414 Seat Height 18 Inside Seat Width 551/4 Inside Seat Depth 19 42¹/₂ yds. 752 lbs. Private Love Seat with Open Canopy and 6523-65TL **Integrated Table** W 881/2 D 60 H 801/4 18306 20684 21873 22611 23800 25112 26342 27572 28720 30073 Seat Height 18 Inside Seat Width 55¹/4 Inside Seat Depth 19 40³/4 yds. 726 lbs. OPTIONS

01110110		
-MB07	Moisture Barrier, Seats Only	366
-LED2	LED Light (two fixtures, full canopy only)	630
-MR5	Monitor Ready Mounting	
	(includes PB4 table-mounted power unit)	728
-FE05	Fenix Table Top Surface	561
-PFM03	Premium Metal Finish, Table Post	139
-PFW05	Premium Wood Finish	75
FOR PLACEMENT	BELOW SEATS	
-PX1-()	Power Matrix 1	
	(one power, one USB-A, one USB-C)	472
-PX2-()	Power Matrix 2	
	(dual power, one USB-A, one USB-C)	494

ACCESSOR	RIES PAGE REFERENCE	
Shelf		page 26
Linking Ta	able	page 27
Cantileve	r Table	page 27
Storage C	Cubby	page 28
FOR INTEG	GRATED TABLES ONLY, CENTERED 5" FROM BACK	
-PX3-()	Power Matrix 3	472
	(one power, one USB-A, one USB-C)	
-PX4-()	Power Matrix 4	494
	(dual power, one USB-A, one USB-C)	
-PP2	Portal Power 2 (dual power)	670
-PP3	Portal Power 3 (one power, two USB)	792

Note: for power matrix faceplate, please specify black (-B) or white (-W) finish.

ARCADIACONTRACT.COM

- » Model number
- » Table wood species» Table wood finish
- » Accent tier finish, interior» Accent tier finish, exterior
- » Options, as applicable
- » Upholstery selection
- MODEL NUMBER PRODUCT SPECIFICATIONS FABRIC GRADES сом Α 1 2 3 4 5 6 7 8 Specify Interior Material Code, Followed by Exterior Material Code V = Veneer L = Laminate Private Love Seat Unit with Integrated Table 6521-()-()-65TL Non-Upholstered Accent Tier W 88¹/₂ D 60 H 56³/₄ 18425 19832 20535 20972 21675 22451 23178 23906 24585 25385 Seat Height 18 Inside Seat Width 551/4 Inside Seat Depth 19 24¹/₄ yds. 562 lbs. 6522-()-()-65TL Private Love Seat Unit with Full Canopy and **Integrated Table Non-Upholstered Accent Tier** $W 88^{1/2} D 60 H 80^{1/4}$ 21876 23950 24987 25630 26667 27811 28883 29956 30957 32137 Seat Height 18 Inside Seat Width 55¹/4 Inside Seat Depth 19 35³/4 yds. 637 lbs. 6523-()-()-65TL Private Love Seat Unit with Open Canopy and **Integrated Table** Non-Upholstered Accent Tier W 88¹/₂ D 60 H 80¹/₄ 21968 23955 24948 25565 26558 27654 28681 29709 30668 31798 Seat Height 18 Inside Seat Width 55¹/4 Inside Seat Depth 19 34 yds. 741 lbs. OPTIONS

-MB07	Moisture Barrier, Seats Only	366
-LED2	LED Light (two fixtures, full canopy only)	630
-MR5	Monitor Ready Mounting	
	(includes PB4 table-mounted power unit)	728
-FE05	Fenix Table Top Surface	561
-PFM03	Premium Metal Finish, Table Post	139
-PFW04	Premium Wood Finish, Accent Tier	40
-PFW05	Premium Wood Finish, Integrated Table	75
FOR PLACEME	NT BELOW SEATS	
-PX1-()	Power Matrix 1	472
	(one power, one USB-A, one USB-C)	
-PX2-()	Power Matrix 2	494
	(dual power, one USB-A, one USB-C)	

ACCESSO	RIES PAGE REFERENCE				
Shelf		page 26			
Linking Ta	able	page 27			
Cantileve	r Table	page 27			
Storage (page 28				
FOR INTE	GRATED TABLES ONLY, CENTERED 5" FROM BACK				
-PX3-()	Power Matrix 3	472			
	(one power, one USB-A, one USB-C)				
-PX4-()	Power Matrix 4	494			
	(dual power, one USB-A, one USB-C)				
-PP2	Portal Power 2 (dual power)	670			
-PP3	Portal Power 3 (one power, two USB)	792			
		,,,_			

ORDERING REQUIREMENTS:

- » Model number
- » Upholstery selection
- » Options, as applicable

MODEL NUMBER	PRODUCT SPECIFICATIONS		FABRIC GRADES								
		сом	COM A 1 2 3 4 5 6							7	8
6532 W	60" D Booth with Full Canopy W 88 ¹ /2 D 60 H 80 ¹ /4 Seat Height 18 Inside Seat Width 60 Inside Seat Depth 19 34 yds. 496 lbs.	11894	13866	14852	15464	16450	17538	18558	19578	20530	21652
6533	60" D Booth with Open Canopy W 88 ¹ / ₂ D 60 H 80 ¹ / ₄ Seat Height 18 Inside Seat Width 60 Inside Seat Depth 19 32 ¹ / ₂ yds. 470 lbs.	11984	13869	14812	15397	16339	17379	18354	19329	20239	21312
6534	72" D Booth with Full Canopy W 88 ¹ / ₂ D 72 H 80 ¹ / ₄ Seat Height 18 Inside Seat Width 60 Inside Seat Depth 19 39 yds. 594 lbs.	14303	16565	17696	18398	19529	20777	21947	23117	24209	25496
6535	72" D Booth with Open Canopy W 88 ¹ / ₂ D 72 H 80 ¹ / ₄ Seat Height 18 Inside Seat Width 60 Inside Seat Depth 19 36 ¹ / ₂ yds. 582 lbs.	14208	16325	17384	18041	19099	20267	21362	22457	23479	24684
OPTIONS											
-MB07 -MB08 -LED2 -SB2 FOR PLACEMENT I -PX1-()	429 She 630 Lin 882 Car Sto	ACCESSORIES PAGE REFERENCE Shelf Linking Table Cantilever Table Storage Cubby Meeting Tables								age 26 age 27 age 27 age 28 age 29	

494

-PX2-()

Note: for power matrix faceplate, please specify black (-B) or white (-W) finish.

(one power, one USB-A, one USB-C)

(dual power, one USB-A, one USB-C)

Power Matrix 2

All shipments will be blanket-wrapped as standard. If cartoning is required, a 20% upcharge on upholstered units and a 5% upcharge on tables and accessories will be assessed to each product for this series. Please contact client services for additional information. Refer to Terms and Conditions for general information regarding fabrics, finishes, warranty, freight, complete condition of sales and more.

CO-OP MEETING SPACES // designed by qdesign

ORDERING REQUIREMENTS:

- » Model number
- » Accent tier finish, interior
- » Accent tier finish, exterior
- » Upholstery selection
- » Options, as applicable

MODEL NUMBER	PRODUCT SPECIFICATIONS		FABRIC GRADES									
		сом	M A 1 2 3 4 5 6							7	8	
	Material Code, Followed by Exterior Material Code = Laminate	e										
6532-()-() w	60" D Booth with Full Canopy Non-Upholstered Accent Tier W 88 ¹ / ₂ D 60 H 80 ¹ / ₄ Seat Height 18 Inside Seat Width 60 Inside Seat Depth 19 30 yds. 506 lbs.	14351	16091	16961	17501	18371	19331	20231	21131	21971	22961	
6533-()-()	60" D Booth with Open Canopy Non-Upholstered Accent Tier W 88 ¹ / ₂ D 60 H 80 ¹ / ₄ Seat Height 18 Inside Seat Width 60 Inside Seat Depth 19 28 ¹ / ₂ yds. 480 lbs.	14441	16094	16921	17434	18260	19172	20027	20882	21680	2262	
6534-()-()	72" D Booth with Full Canopy Non-Upholstered Accent Tier W 88 ¹ /2 D 72 H 80 ¹ /4 Seat Height 18 Inside Seat Width 60 Inside Seat Depth 19 34 ¹ / ₂ yds. 604 lbs.	16811	18812	19813	20434	21434	22538	23573	24608	25574	2671	
6535-()-()	72" D Booth with Open Canopy Non-Upholstered Accent Tier W 88 ^{1/2} D 72 H 80 ^{1/4} Seat Height 18 Inside Seat Width 60 Inside Seat Depth 19 32 yds. 592 lbs.	16716	18572	19500	20076	21004	22028	22988	23948	24844	2590	
OPTIONS												
-MB07 -MB08 -LED2 -SB2 -PFW04	Moisture Barrier, Seats Only (60" D Models) Moisture Barrier, Seats Only (72" D Models) LED Light (two fixtures, full canopy only) Sandbags, Set of 6 (150 lbs. per seat) Premium Wood Finish	429 Sh 630 Lin 882 Car 40 Sto	ACCESSORIES PAGE REFERENCE Shelf Linking Table Cantilever Table Storage Cubby							p p	age 2 age 2 age 2 age 2 age 2 age 2	
FOR PLACEMENT F -PX1-()	BELOW SEATS Power Matrix 1 (one power, one USB-A, one USB-C)	472 494	eting Ta							P	-3C 2	

(dual power, one USB-A, one USB-C) Note: for power matrix faceplate, please specify black (-B) or white (-W) finish.

Power Matrix 2

-PX2-()

ORDERING REQUIREMENTS:

- » Model number
- » Upholstery selection
- » Options, as applicable

MODEL NUMBEI	R PRODUCT SPECIFICATIONS	FABRIC GRADES									
		сом	А	1	2	3	4	5	6	7	8
6502	60" W Seating Unit W 60 D $27^{1/4}$ H $43^{1/2}$ Seat Height 18 Inside Seat Width 60 Inside Seat Depth 19 $9^{1/4}$ yds. 162 lbs.	3449	3986	4254	4421	4689	4985	5262	5540	5799	6104
6503	60" W Private Seating Unit W 60 D 27 ¹ / ₄ H 56 ³ / ₄ Seat Height 18 Inside Seat Width 60 Inside Seat Depth 19 11 ¹ / ₄ yds. 183 lbs.	4222	4875	5201	5404	5730	6090	6427	6765	7080	7451
6504	72" W Seating Unit W 72 D $27^{1/4}$ H $43^{1/2}$ Seat Height 18 Inside Seat Width 60 Inside Seat Depth 19 $10^{1/2}$ yds. 192 lbs.	4266	4875	5180	5369	5673	6009	6324	6639	6933	7280
6505	72'' W Private Seating Unit W 72 D 27 ¹ / ₄ H 56 ³ / ₄ Seat Height 18 Inside Seat Width 60 Inside Seat Depth 19 12 ³ / ₄ yds. 219 lbs.	5112	5852	6222	6451	6821	7229	7611	7994	8351	8772
OPTIONS											
-MB03 -MB04 -SB3	Moisture Barrier, Seats Only (60" D Models)184Moisture Barrier, Seats Only (72" D Models)215Sandbags, Set of 3 (150 lbs. per seat)441								age 28 age 29		
FOR PLACEMENT -PX1-() -PX2-()	BELOW SEATS 472 Power Matrix 1 472 (one power, one USB-A, one USB-C) 494 Power Matrix 2 494										

(dual power, one USB-A, one USB-C)

All shipments will be blanket-wrapped as standard. If cartoning is required, a 20% upcharge on upholstered units and a 5% upcharge on tables and accessories will be assessed to each product for this series. Please contact client services for additional information. Refer to Terms and Conditions for general information regarding fabrics, finishes, warranty, freight, complete condition of sales and more.

CO-OP MEETING SPACES // designed by qdesign

ORDERING REQUIREMENTS:

» Model number

- » Accent tier finish, interior
- » Accent tier finish, exterior
- » Upholstery selection
- » Options, as applicable

Seat Height 18 Inside Seat Depth 19 9 ¹ /s yds. 188 lbs. 6505-()-() 72" W Private Seating Unit Non-Upholstered Tier W 72 D 27 ¹ /s H 56 ¹ /s Seat Height 18 Inside Seat Depth 19 10 ¹ /2 yds. 224 lbs. 6366 6975 7280 7469 7773 8109 8424 8739 9033 9380 OPTIONS Moisture Barrier, Seats Only (60" D Models) 184 ACCESSORIES PAGE REFERENCE Storage Cubby Pge 2	MODEL NUMBER	PRODUCT SPECIFICATIONS		FABRIC GRADES										
V = Veneer L = Laminate 5503 (1) () 60" W Private Seating Unit Non-Upholstered Tier W D' D 27/1 / H 56/1 Seat Height 18 Inside Seat Width 60 Inside Seat Width 60 Inside Seat Depth 19 9 ¹ /4 yds. 188 lbs. 5451 5988 6256 6423 6691 6987 7264 7542 7801 8100 6505 (1) () 72" W Private Seating Unit Non-Upholstered Tier W T2 D 27/1/4 H 56/1 Seat Height 18 Inside Seat Width 60 Inside Seat Depth 19 10 ¹ /1 yds. 224 lbs. 6366 6975 7280 7469 7773 8109 8424 8739 9033 9380 OPTIONS Moisture Barrier, Seats Only (60" D Models) 184 Moisture Barrier, Seats Only (72" D Models) 215 184 ACCESSORIES PAGE REFERENCE				сом	Α	1	2	3	4	5	6	7	8	
Non-Upholstered Tier W 72 D 27 ¹ / ₄ H 56 ³ / ₄ Seat Height 18 Inside Seat Width 60 Inside Seat Depth 19 10 ¹ / ₂ yds. 224 lbs. PTIONS Moisture Barrier, Seats Only (60" D Models) 184 Moisture Barrier, Seats Only (72" D Models) 215 ABO4 Moisture Barrier, Seats Only (72" D Models) 215 Accessories PAGE REFERENCE Storage Cubby Page 2	= Veneer L	= Laminate 60" W Private Seating Unit Non-Upholstered Tier W 60 D 27 ¹ /4 H 56 ³ /4 Seat Height 18 Inside Seat Width 60 Inside Seat Depth 19		5451	5988	6256	6423	6691	6987	7264	7542	7801	8106	
MB03Moisture Barrier, Seats Only (60" D Models)184ACCESSORIES PAGE REFERENCEMB04Moisture Barrier, Seats Only (72" D Models)215Storage Cubbypage 2	5505-()-()	Non-Upholstered Tier W 72 D 27 ¹ /4 H 56 ³ /4 Seat Height 18 Inside Seat Width 60 Inside Seat Depth 19		6366	6975	7280	7469	7773	8109	8424	8739	9033	9380	
SB3 Sandbags, Set of 3 (150 lbs. per seat) 441 Meeting Tables page 2	MB03 MB04	Moisture Barrier, Seats Only (72" D Models)		Stor	age Cu	bby	E REFER	RENCE						
	-PX1-() -PX2-()	Power Matrix 1 (one power, one USB-A, one USB-C) Power Matrix 2 (dual power, one USB-A, one USB-C)	472 494											

ARCADIACONTRACT.COM

ORDERING REQUIREMENTS:

- » Model number
- » Upholstery selection
- » Options, as applicable

MODEL NUMBE	R PRODUCT SPECIFICATIONS	FABRIC GRADES									
		сом	А	1	2	3	4	5	6	7	8
6506	60" W Seating Unit, 90-Degree Back W 60 D 27 ¹ /4 H 43 ¹ /2 Seat Height 18 Inside Seat Width 60 Inside Seat Depth 19 9 ³ /4 yds. 172 lbs.	3573	4139	4422	4597	4880	5192	5484	5777	6050	6372
6507	60" W Private Seating Unit, 90-Degree Back W 60 D 27 ¹ /4 H 56 ³ /4 Seat Height 18 Inside Seat Width 60 Inside Seat Depth 19 11 ³ /4 yds. 193 lbs.	4368	5050	5391	5602	5943	6319	6671	7024	7353	7741
6508	72" W Seating Unit, 90-Degree Back W 72 D 27 ¹ /4 H 43 ¹ /2 Seat Height 18 Inside Seat Width 72 Inside Seat Depth 19 11 yds. 202 lbs.	4416	5054	5373	5571	5890	6242	6572	6902	7210	7573
6509	72" W Private Seating Unit, 90-Degree Back W 72 D 27 ¹ /4 H 56 ³ /4 Seat Height 18 Inside Seat Width 72 Inside Seat Depth 19 13 ¹ /4 yds. 229 lbs.	5284	6053	6437	6676	7060	7484	7881	8279	8650	9087
OPTIONS											
-MB03 -MB04	Moisture Barrier, Seats Only (60" D Models) 184 Moisture Barrier, Seats Only (72" D Models) 215										
FOR PLACEMENT -PX1-()	BELOW SEATS, AND/OR CENTER SIDE PANEL PLACEMENT Power Matrix 1 472 (one power, one USB-A, one USB-C)										
-PX2-()	Power Matrix 2 494										

Note: for power matrix faceplate, please specify black (-B) or white (-W) finish.

ARCADIACONTRACT. COM

All shipments will be blanket-wrapped as standard. If cartoning is required, a 20% upcharge on upholstered units and a 5% upcharge on tables and accessories will be assessed to each product for this series. Please contact client services for additional information. Refer to Terms and Conditions for general information regarding fabrics, finishes, warranty, freight, complete condition of sales and more.

CO-OP MEETING SPACES // designed by qdesign

- » Model number
- » Accent tier finish, interior
- » Accent tier finish, exterior
- » Upholstery selection
- » Options, as applicable

MODEL NUMBER	PRODUCT SPECIFICATIONS					FABF	RIC GRA	DES			
		сом	A	1	2	3	4	5	6	7	8
	Material Code, Followed by Exterior Material Code = Laminate										
6507-()-()	60" W Private Seating Unit Non-Upholstered Tier, 90-Degree Back W 60 D $27^{1/4}$ H $56^{3/4}$ Seat Height 18 Inside Seat Width 60 Inside Seat Depth 19 $9^{3/4}$ yds. 193 lbs.	5483	6049	6332	6507	6790	7102	7394	7687	7960	8282
6509-()-()	72" W Private Seating Unit Non-Upholstered Tier 90-Degree Back W 72 D 27 ¹ /4 H 56 ³ /4 Seat Height 18 Inside Seat Width 72 Inside Seat Depth 19 11 yds. 229 lbs.	6401	7039	7358	7556	7875	8227	8557	8887	9195	9558
OPTIONS											
-MB03 -MB04 -PFW04	Moisture Barrier, Seats Only (60" D Models)184Moisture Barrier, Seats Only (72" D Models)215Premium Wood Finish40										
FOR PLACEMENT -PX1-()	BELOW SEATS, AND/OR CENTER SIDE PANEL PLACEMENT Power Matrix 1 472										
-PX2-()	(one power, one USB-A, one USB-C) Power Matrix 2 494 (dual power, one USB-A, one USB-C)										
Note: for power matrix faceplate, please specify black (-B) or white (-W) finish.											

ORDERING REQUIREMENTS:

- » Model number
- » Upholstery selection
- » Options, as applicable

MODEL NUMBER	PRODUCT SPECIFICATIONS	FABRIC GRADES									
		сом	Α	1	2	3	4	5	6	7	8
6566	60" W Public Back-to-Back Seating Unit, 90-Degree Back W 60 D 51 ¹ /2 H 43 ¹ /2 Seat Height 18 Inside Seat Width 60 Inside Seat Depth 19 15 ¹ /4 yds. 314 lbs.	6527	7412	7854	8129	8571	9059	9516	9974	10401	10904
6567	60" W Private Back-to-Back Seating Unit, 90-Degree Back W 60 D 51 ¹ /2 H 56 ³ /4 Seat Height 18 Inside Seat Width 60 Inside Seat Depth 19 17 ¹ /4 yds. 356 lbs.	7299	8300	8800	9111	9611	10163	10680	11198	11681	12250
6568	72" W Public Back-to-Back Seating Unit, 90-Degree Back W 72 D 51 ¹ /2 H 43 ¹ /2 Seat Height 18 Inside Seat Width 72 Inside Seat Depth 19 17 ¹ /4 yds. 374 lbs.	7885	8886	9386	9697	10197	10749	11266	11784	12267	12836
6569	72" W Private Back-to-Back Seating Unit, 90-Degree Back W 72 D 51 ¹ / ₂ H 56 ³ / ₄ Seat Height 18 Inside Seat Width 72 Inside Seat Depth 19 19 ¹ / ₂ yds. 428 lbs.	8730	9861	10427	10778	11343	11967	12552	13137	13683	14327
OPTIONS											
-MB07	Moisture Barrier, Seats Only 366										
-PX1-()	BELOW SEATS, AND/OR CENTER SIDE PANEL PLACEMENT Power Matrix 1 472 (one power, one USB-A, one USB-C) Dermon Matrix 2										
-PX2-()	Power Matrix 2 494										

Note: for power matrix faceplate, please specify black (-B) or white (-W) finish.

(dual power, one USB-A, one USB-C)

All shipments will be blanket-wrapped as standard. If cartoning is required, a 20% upcharge on upholstered units and a 5% upcharge on tables and accessories will be assessed to each product for this series. Please contact client services for additional information. Refer to Terms and Conditions for general information regarding fabrics, finishes, warranty, freight, complete condition of sales and more.

CO-OP MEETING SPACES // designed by qdesign

- » Model number
- » Accent tier finish, interior
- » Accent tier finish, exterior
- » Upholstery selection
- » Options, as applicable

MODEL NUMBER	PRODUCT SPECIFICATIONS					FABF	RIC GRA	DES			
		сом	A	1	2	3	4	5	6	7	8
	Material Code, Followed by Exterior Material Code = Laminate										
6567-()-()	60" W Private Back-to-Back Seating Unit, 90-Degree Back, Non-Upholstered Tier W 60 D 51 ¹ / ₂ H 56 ³ / ₄ Seat Height 18 Inside Seat Width 60 Inside Seat Depth 19 15 ¹ / ₄ yds. 356 lbs.	8528	9413	9855	10130	10572	11060	11517	11975	12402	12905
6569-()-()	72" W Private Back-to-Back Seating Unit, Non-Upholstered Tier, 90-Degree Back W 72 D 51 ¹ /2 H 56 ³ /4 Seat Height 18 Inside Seat Width 72 Inside Seat Depth 19 17 ¹ /4 yds. 428 lbs.	9984	10985	11485	11796	12296	12848	13365	13883	14366	14935
OPTIONS											
-MB08 -PFW04	Moisture Barrier, Seats Only429Premium Wood Finish40										
	BELOW SEATS, AND/OR CENTER SIDE PANEL PLACEMENT Power Matrix 1 472 (one power, one USB-A, one USB-C) Power Matrix 2 494 (dual power, one USB-A, one USB-C)										

- » Model number
- » Wood species
- » Wood finish
- » Metal post finish

MODEL NUMBER	PRODUCT SPECIFICATIONS		
		VENEER OR LAMINATE	FENIX (-FE)
65S1-30	30" H Shelf for 60" Width/Depth Units L 60 D 12 H 30 36 lbs.	1222	1417
6552-30	30" H Shelf for 72" Width/Depth Units L 72 D 12 H 30 42 lbs.	1247	1481
6551-40	40" H Shelf for 60" Width/Depth Units L 60 D 12 H 40 40 lbs.	1380	1575
6552-40	40" H Shelf for 72" Width/Depth Units L 72 D 12 H 40 46 lbs.	1389	1623
OPTIONS			

-PFM02	Premium Metal Finish, Shelf Posts	101
-PFW04	Premium Wood Finish	40

- » Model number
- » Wood species
- » Wood finish
- » Metal base finish, as applicable
- » Options, as applicable

MODEL NUMBER	PRODUCT SPECIFICATIONS				
		MODEL	VENEER OR		
		NUMBER	LAMINATE	FENIX (-FE)	WEIGHT
LINKING TABLES	29" Table Height				
	29 Table Height				
	30" W x 60" L x 29" H	6580-306029	2440	2927	
	30" W x 72" L x 29" H	6580-307229	2798	3383	55
	36" W x 60" L x 29" H	6580-366029	2783	3368	66
	36" W x 72" L x 29" H	6580-367229	3169	3871	66
	50 WX72 EX29 II	0300-307229	5109	56/1	79
	39" Table Height				
	30" W x 60" L x 39" H	6580-306039	2440	2927	64
	30" W x 72" L x 39" H	6580-307239	2798	3383	75
	36" W x 60" L x 39" H	6580-366039	2783	3368	75
	36" W x 72" L x 39" H	6580-367239	3169	3871	88
	50 WX72 EX55 II	0300-307239	5109	5071	00
CANTILEVER TABLES					
	29" Table Height				
F==#======	30" W x 60" L x 29" H	6585-306029	3594	4081	101
	30" W x 72" L x 29" H	6585-307229	3935	4520	112
land have a	36" W x 60" L x 29" H	6585-366029	3952	4537	112
	36" W x 72" L x 29" H	6585-367229	4765	5064	125
	50 WX72 EX25 H	0,0,0,22	4705	5004	125
- Inc. m. dp -	39" Table Height				
	30" W x 60" L x 39" H	6585-306039	4040	4527	110
	30" W x 72" L x 39" H	6585-307239	4343	4928	121
	36" W x 60" L x 39" H	6585-366039	4398	4983	121
	36" W x 72" L x 39" H	6585-367239	4765	5467	134
				5,	
OPTIONS					
-PFM03	Premium Metal Finish		139		
-PFW05	Premium Wood Finish		75		
FOR TABLE PLACEMENT ONLY					
-PX3-()	Power Matrix 3 (one power, one	USB-A one USB-C)	472		
-PX4-()	Power Matrix 4 (dual power, one	e use-a, one use-c)	494		
-PP2	Portal Power 2 (dual power)		670		
-PP3	Portal Power 3 (one power, two	USB)	792		

ORDERING REQUIREMENTS:

- » Model number
- » Wood species
- » Wood finish

MODEL NUMBER	PRODUCT SPECIFICATIONS		
		VENEER OR LAMINATE	
6586-60	60" Length Storage Cubby L 60 D 12 H 18 42 lbs.	1962	
6586-72	72" Length Storage Cubby L 72 D 12 H 18 44 lbs.	1997	
OPTIONS			

75

-PFW05

Premium Wood Finish

ORDERING REQUIREMENTS:

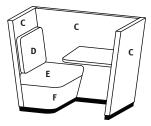
- » Model number
- » Wood species
- » Wood finish
- » Metal base finish
- » Options, as applicable

MODEL NUMBER	PRODUCT SPECIFICATIONS	MODEL	VENEER OR		COLUMN	BASE	
		NUMBER	LAMINATE	FENIX (-FE)		DIMENSION	WEIGHT
	Arc Rectangle Top, 27" Height						
	30" W x 60" L x 27" H 30" W x 72" L x 27" H	6590-306027 6590-307227	4561 5452	5048 6037	4 ³ / _{4 X} 4 ³ / ₄ 4 ³ / _{4 X} 4 ³ / ₄	18 x 18 18 x 18	135 146
	36" W x 60" L x 27" H	6590-366027	5420	6005 6317	4 ³ / _{4 x} 4 ³ / ₄ 4 ³ / _{4 x} 4 ³ / ₄	18 x 18 18 x 18	146 159
	36" W x 72" L x 27" H 42" W x 84" L x 27" H	6590-367227 6590-428427	5615 5747	6702	$4^{3}/4 \times 4^{3}/4$	18 x 18	188
	Arc Rectangle Top, 29" Height						
	_	(500 20(020	1544	50/0	131 131	10 10	
	30" W x 60" L x 29" H 30" W x 72" L x 29" H	6590-306029 6590-307229	4561 5452	5048 6037	4 ³ / ₄ x 4 ³ / ₄ 4 ³ / ₄ x 4 ³ / ₄	18 x 18 18 x 18	147 158
	36" W x 60" L x 29" H	6590-366029	5420	6005	$4^{3}/4 \times 4^{3}/4$	18 x 18	158
	36" W x 72" L x 29" H 42" W x 84" L x 29" H	6590-367229 6590-428429	5615 5747	6317 6702	$4^{3}/_{4 \times} 4^{3}/_{4}$ $4^{3}/_{4 \times} 4^{3}/_{4}$	18 x 18 18 x 18	171 200
	42 WX04 LX29 II	0))0-42042)	5/4/	0702	4 / 4 × 4 / 4	10 × 10	200
options							
PFM06	Premium Metal Fir	ish	278				

-PFM06 -PFW06 Premium Metal Finish Premium Wood Finish 278 275

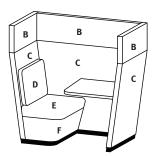
UPHOLSTERY COMBINATIONS:

- » When combining multiple fabrics, please utilize the Co-op multi-tone fabric calculator located on the Arcadia website to determine applicable upcharges.
- » Excluding the back and seat cushions, fabric upholstery will always be railroaded.
- » Canopy not available with polyurethane or vinyl upholstery.
- » For multiple seating models, please contact client services for assistance with exact yardage requirements.
- » Note: Yardage amounts are based on fabric which is plain (i.e. non-directional) and a full 54" wide.
- » Appropriate upholstery code must be included.



Public Single Work Module

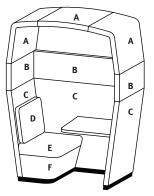
Model	Location	COM Requirement
6514-65TA	С	Back Panel = $8^{1}/_{2}$ yds.
6517-65TA	D	Back Cushion = 1 yd.
	E	Seat Cushion Top = 1 yd.
	F	Seat Cushion Bottom = 1 yd.



Private Single Work Module

Model	Location	COM Requirement
6515-65TA	В	Accent Tier = 4 yds.
6518-65TA	С	Back Panel = $8^{1}/_{2}$ yds.
	D	Back Cushion = 1 yd.
	E	Seat Cushion Top = 1 yd.
	F	Seat Cushion Bottom = 1 yd.

Also applicable to models with veneer or laminate as accent tier (B).

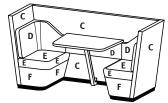


Private Single Work Module, Full Canopy

Model	Location	COM Requirement
6516-65TA	A	Canopy = 5 yds.
6519-65TA	В	Accent Tier = 4 yds.
	С	Back Panel = $8^{1/2}$ yds.
	D	Back Cushion = 1 yd.
	E	Seat Cushion Top = 1 yd.
	F	Seat Cushion Bottom = 1 yd.

UPHOLSTERY COMBINATIONS:

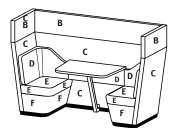
- » When combining multiple fabrics, please utilize the Co-op multi-tone fabric calculator located on the Arcadia website to determine applicable upcharges.
- » Excluding the back and seat cushions, fabric upholstery will always be railroaded.
- » Canopy not available with polyurethane or vinyl upholstery.
- » For multiple seating models, please contact client services for assistance with exact yardage requirements.
- » Note: Yardage amounts are based on fabric which is plain (i.e. non-directional) and a full 54" wide.
- » Appropriate upholstery code must be included.



Public Lounge Unit with Integrated Table

1

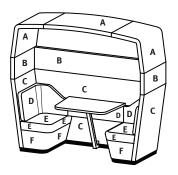
Model	Location	COM Requirement
6510-65TS	С	Back Panel = $9^{1}/4$ yds.
	D	Back Cushion = 3 yds.
	E	Seat Cushion Top = 2 yds.
	F	Seat Cushion Bottom = 2 yds.



Private Lounge Unit with Integrated Table

Model	Location	COM Requirement
6511-65TS	В	Upholstered Accent Tier = $4^3/4$ yds.
	С	Back Panel = $9^1/4$ yds.
	D	Back Cushion = 3 yds.
	E	Seat Cushion Top = 2 yds.
	F	Seat Cushion Bottom = 2 yds.

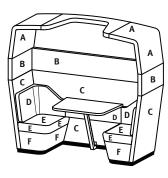
Also applicable to models with veneer or laminate as accent tier (B).



Private Lounge Unit with Full Canopy and Integrated Table

Model	Location	COM Requirement
6512-65TS	А	Canopy = $5^1/_2$ yds.
	В	Upholstered Accent Tier = $4^3/4$ yds.
	С	Back Panel = $9^{1}/4$ yds.
	D	Back Cushion = 3 yds.
	E	Seat Cushion Top = 2 yds.
	F	Seat Cushion Bottom = 2 yds.

Also applicable to models with veneer or laminate as accent tier (B).



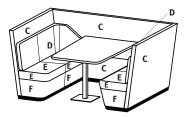
1

Private Lounge Unit with Partial Canopy and Integrated Table

<u>Model</u> 6513-65TS	<u>Location</u> A B C	<u>COM Requirement</u> Canopy = $5^{1/2}$ yds. Upholstered Accent Tier = $4^{3/4}$ yds. Back Panel = $9^{1/4}$ yds.
	D	Back Cushion = 3 yds.
	D F	Back Cushion = 3 yds. Seat Cushion Top = 2 yds.
	F	Seat Cushion Bottom = 2 yds.

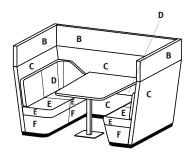
UPHOLSTERY COMBINATIONS:

- » When combining multiple fabrics, please utilize the Co-op multi-tone fabric calculator located on the Arcadia website to determine applicable upcharges. If additional assistance is required, contact client services at client services@arcadiacontract.com or 800-585-5957.
- » Excluding the back and seat cushions, fabric upholstery will always be railroaded.
- » Canopy not available with polyurethane or vinyl upholstery.
- » For multiple seating models, please contact client services for assistance with exact yardage requirements.
- » Note: Yardage amounts are based on fabric which is plain (i.e. non-directional) and a full 54" wide.
- » Appropriate upholstery code must be included.



Public Love Seat Unit with Integrated Table

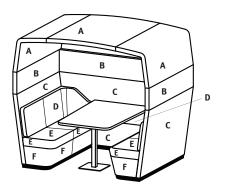
<u>Model</u> 6520-65TL	<u>Location</u> C D E	<u>COM Requirement</u> Back Panel = 13 ¹ /4 yds. Back Cushion = 3 yds. Seat Cushion Top = 3 ¹ /2 yds.
	E	Seat Cushion top = $3^{-1}/2$ yas.
	F	Seat Cushion Bottom = $3^{1/2}$ yds.



Private Love Seat Unit with Integrated Table

<u>Model</u> 6521-65TL	<u>Location</u> B	<u>COM Requirement</u> Upholstered Accent Tier = 6 ³ /4 yds.
	C D	Back Panel = 13 ¹ /4 yds. Back Cushion = 3 yds.
	E	Seat Cushion Top = $3^1/2$ yds.
	F	Seat Cushion Bottom = $3^{1/2}$ yds.

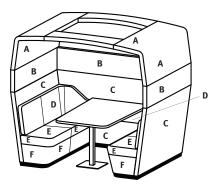
Also applicable to models with veneer or laminate as accent tier (B).



Private Love Seat Unit with Full Canopy and Integrated Table

Model	Location	COM Requirement
6522-65TL	А	$Canopy = 11^{1}/_2 yds.$
	В	Upholstered Accent Tier = $6^3/4$ yds.
	С	Back Panel = $13^{1}/4$ yds.
	D	Back Cushion = 3 yds.
	E	Seat Cushion Top = $3^{1}/_{2}$ yds.
	F	Seat Cushion Bottom = $3^{1}/_{2}$ yds.

Also applicable to models with veneer or laminate as accent tier (B).



Private Love Seat Unit with Open Canopy and Integrated Table

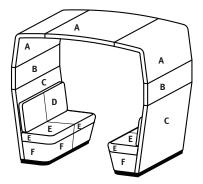
<u>Model</u> 6523-65TL	<u>Location</u> A B C D	$\frac{\text{COM Requirement}}{\text{Canopy} = 9^3/4 \text{ yds.}}$ Upholstered Accent Tier = 6 ³ /4 yds. Back Panel = 13 ¹ /4 yds. Back Cushion = 3 yds.
	E F	Seat Cushion Top = $3^{1/2}$ yds. Seat Cushion Bottom = $3^{1/2}$ yds.

Also applicable to models with veneer or laminate as accent tier (B).

Ν

UPHOLSTERY COMBINATIONS:

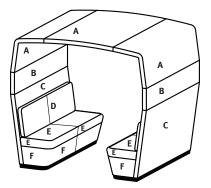
- » When combining multiple fabrics, please utilize the Co-op multi-tone fabric calculator located on the Arcadia website to determine applicable upcharges. If additional assistance is required, contact client services at client services@arcadiacontract.com or 800-585-5957.
- » Excluding the back and seat cushions, fabric upholstery will always be railroaded.
- » Canopy not available with polyurethane or vinyl upholstery.
- » For multiple seating models, please contact client services for assistance with exact yardage requirements.
- » Note: Yardage amounts are based on fabric which is plain (i.e. non-directional) and a full 54" wide.
- » Appropriate upholstery code must be included.



60" Depth Booth with Full Canopy

Model	Location	COM Requirement
6532	A	$Canopy = 11^{1}/_2 \text{ yds.}$
	В	Upholstered Accent Tier = 4 yds.
	С	Back Panel = 8 yds.
	D	Back Cushion = $3^{1}/_{2}$ yds.
	E	Seat Cushion Top = $3^{1/2}$ yds.
	F	Seat Cushion Bottom = $3^{1/2}$ yds.

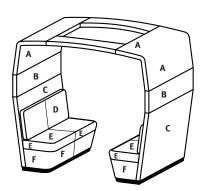
Also applicable to models with veneer or laminate as accent tier (B).



72" Depth Booth with Full Canopy

Model	Location	COM Requirement
6534	A	Canopy = $13^{1/2}$ yds.
	В	Upholstered Accent Tier = $4^{1/2}$ yds.
	С	Back Panel = 9 yds.
	D	Back Cushion = 4 yds.
	E	Seat Cushion Top = 4 yds.
	F	Seat Cushion Bottom = 4 yds.

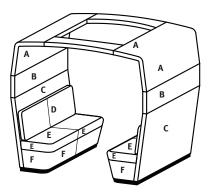
Also applicable to models with veneer or laminate as accent tier (B).



60" Depth Booth with Open Canopy

Model	Location	COM Requirement
6533	Α	Canopy = $9^3/4$ yds.
	В	Upholstered Accent Tier = 4 yds.
	C	Back Panel = 8 yds.
	D	Back Cushion = $3^{1}/_{2}$ yds.
	E	Seat Cushion Top = $3^{1}/_{2}$ yds.
	F	Seat Cushion Bottom = $3^{1/2}$ yds.

Also applicable to models with veneer or laminate as accent tier (B).

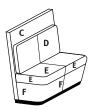


72" Depth Booth with Open Canopy

Model	Location	COM Requirement
Mouel	LUCATION	COM Requirement
6535	A	$Canopy = 10^3/4 \text{ yds.}$
	В	Upholstered Accent Tier = $4^{1/2}$ yds.
	С	Back Panel = 9 yds.
	D	Back Cushion = 4 yds.
	E	Seat Cushion Top = 4 yds.
	F	Seat Cushion Bottom = 4 yds.

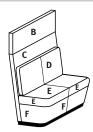
UPHOLSTERY COMBINATIONS:

- » When combining multiple fabrics, please utilize the Co-op multi-tone fabric calculator located on the Arcadia website to determine applicable upcharges. If additional assistance is required, contact client services at client services@arcadiacontract.com or 800-585-5957.
- » Excluding the back and seat cushions, fabric upholstery will always be railroaded.
- » For multiple seating models, please contact client services for assistance with exact yardage requirements.
- » Note: Yardage amounts are based on fabric which is plain (i.e. non-directional) and a full 54" wide.
- » Appropriate upholstery code must be included.



60" Wide Seating Unit

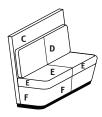
<u>Model</u> 6502	Location C	<u>COM Requirement</u> Back Panel = 4 yds.
5902	D	Back Cushion = $1^3/4$ yds.
	E	Seat Cushion Top = 1 ³ /4 yds.
	F	Seat Cushion Bottom = $1^3/4$ yds



60" Wide Private Seating Unit

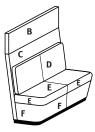
<u>Model</u> 6503	<u>Location</u> B C	<u>COM Requirement</u> Upholstered Accent Tier = 2 yds. Back Panel = 4 yds.
	D	Back Cushion = $1^3/4$ yds.
	E	Seat Cushion Top = $1^3/4$ yds.
	F	Seat Cushion Bottom = $1^3/4$ yds.

Also applicable to models with veneer or laminate as accent tier (B).



72" Wide Seating Unit

<u>Model</u> 6504	<u>Location</u> C D E	<u>COM Requirement</u> Back Panel = $4^{1/2}$ yds. Back Cushion = 2 yds. Seat Cushion Top = 2 yds.
	F	Seat Cushion Bottom = 2 yds.

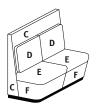


72" Wide Private Seating Unit

<u>Model</u> 6505	<u>Location</u> B C D E	$\begin{tabular}{lllllllllllllllllllllllllllllllllll$	
	F	Seat Cushion Bottom = 2 yds.	
	E F	Seat Cushion Top = 2 yds.	

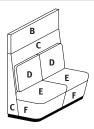
UPHOLSTERY COMBINATIONS:

- » When combining multiple fabrics, please utilize the Co-op multi-tone fabric calculator located on the Arcadia website to determine applicable upcharges. If additional assistance is required, contact client services at client services@arcadiacontract.com or 800-585-5957.
- » Excluding the back and seat cushions, fabric upholstery will always be railroaded.
- » For multiple seating models, please contact client services for assistance with exact yardage requirements.
- » Note: Yardage amounts are based on fabric which is plain (i.e. non-directional) and a full 54" wide.
- » Appropriate upholstery code must be included.



60" Wide Seating Unit, 90-Degree Back

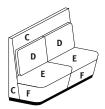
Location	COM Requirement
C	Back Panel = $4^{1}/_{2}$ yds.
D	Back Cushion = $1^3/4$ yds.
E	Seat Cushion Top = $1^3/4$ yds.
F	Seat Cushion Bottom = $1^3/4$ yds.
	<u>Location</u> C D E F



60" Wide Private Seating Unit, 90-Degree Back

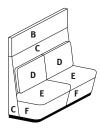
<u>Model</u> 6507	<u>Location</u> B	<u>COM Requirement</u> Upholstered Accent Tier = 2 yds.
	С	Back Panel = $4^{1}/_{2}$ yds.
	D	Back Cushion = $1^3/4$ yds.
	E	Seat Cushion Top = $1^3/4$ yds.
	F	Seat Cushion Bottom = $1^3/4$ yds.

Also applicable to models with veneer or laminate as accent tier (B).



72" Wide Seating Unit, 90-Degree Back

,	3, , ,	
Model	Location	COM Requirement
6508	С	Back Panel = 5 yds.
	D	Back Cushion = 2 yds.
	E	Seat Cushion Top = 2 yds.
	F	Seat Cushion Bottom = 2 yds.

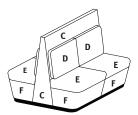


72" Wide Private Seating Unit, 90-Degree Back

Model Location	<u>COM Requirement</u>
6509 B	Upholstered Accent Tier = 2 ¹ / ₄ yds.
C	Back Panel = 5 yds.
D	Back Cushion = 2 yds.
E	Seat Cushion Top = 2 yds.
F	Seat Cushion Bottom = 2 yds.

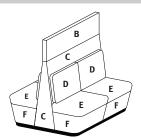
UPHOLSTERY COMBINATIONS:

- » When combining multiple fabrics, please utilize the Co-op multi-tone fabric calculator located on the Arcadia website to determine applicable upcharges. If additional assistance is required, contact client services at client services@arcadiacontract.com or 800-585-5957.
- » Excluding the back and seat cushions, fabric upholstery will always be railroaded.
- » For multiple seating models, please contact client services for assistance with exact yardage requirements.
- » Note: Yardage amounts are based on fabric which is plain (i.e. non-directional) and a full 54" wide.
- » Appropriate upholstery code must be included.



60" Wide Public Back-to-Back Seating Unit, 90-Degree Back

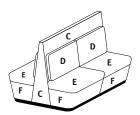
Model	Location	COM Requirement
6566	С	Back Panel = $4^3/4$ yds.
	D	Back Cushion = $3^{1}/_{2}$ yds.
	E	Seat Cushion Top = $3^{1/2}$ yds.
	F	Seat Cushion Bottom = $3^{1/2}$ yds.



60" Wide Private Back-to-Back Seating Unit, 90-Degree Back

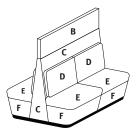
<u>Model</u>	Location	COM Requirement
6567	В	Upholstered Accent Tier = 2 yds.
	С	Back Panel = $4^3/4$ yds.
	D	Back Cushion = $3^{1}/_{2}$ yds.
	E	Seat Cushion Top = $3^{1/2}$ yds.
	F	Seat Cushion Bottom = $3^{1}/_{2}$ yds.

Also applicable to models with veneer or laminate as accent tier (B).



72" Wide Public Back-to-Back Seating Unit, 90-Degree Back

<u>Model</u> 6568	<u>Location</u> C D E	<u>COM Requirement</u> Back Panel = 5 ¹ /4 yds. Back Cushion = 4 yds. Seat Cushion Top = 4 yds.
	F	Seat Cushion Bottom = 4 yds.



72" Wide Private Back-to-Back Seating Unit, 90-Degree Back

<u>Model</u> 6569	<u>Location</u> B C D E F	<u>COM Requirement</u> Upholstered Accent Tier = $2^{1}/_{4}$ yds. Back Panel = $5^{1}/_{4}$ yds. Back Cushion = 4 yds. Seat Cushion Top = 4 yds. Seat Cushion Bottom = 4 yds.